









F-150 SUPERCAB XLT 4X4 WITH 7700-LB. PAYLOAD GROUP What could be worse than rain, a slippery two-track, and someone anxiously waiting for you? Not being in a Ford F-150. Choose a 7700-lb. Payload Group and the 5.4L Triton™ V8 (a) and get the strength to do the trick. And while you are getting there, listen to your favorite music via the optional 6-disc in-dash CD player (b). And considering how long Ford trucks last, it's a real good thing its interior (c) is so good looking.

XLT SuperCab 4x4 with 7700-lb. Payload Group in Silver Metallic.









KING RANCH F-150 SUPERCREW

King Ranch F-150 SuperCrew in Estate Green Metallic/Arizona Beige Metallic two-tone.

Hard days deserve something special. We thought something roomy, luxurious and out of the ordinary would be most appreciated. You don't have to be in the saddle all day to admire what King Ranch is all about. Luxurious, dark Castaño leather (a) covers the seating surfaces and console lids. The look of wood appliqués (b) and one-of-a-kind saddlebags complete the interior. Unique badging, branded interior and wheels make this tough pickup a standout on any dusty road or city boulevard. (Available Fall 2002.)




Ford Harley-Davidson™ F-150 SuperCrew in Black/Silver Metallic two-tone.

statement. Destiny must have played a powerful role in bringing together these legends of the American road, as both began their rides 100 years ago.

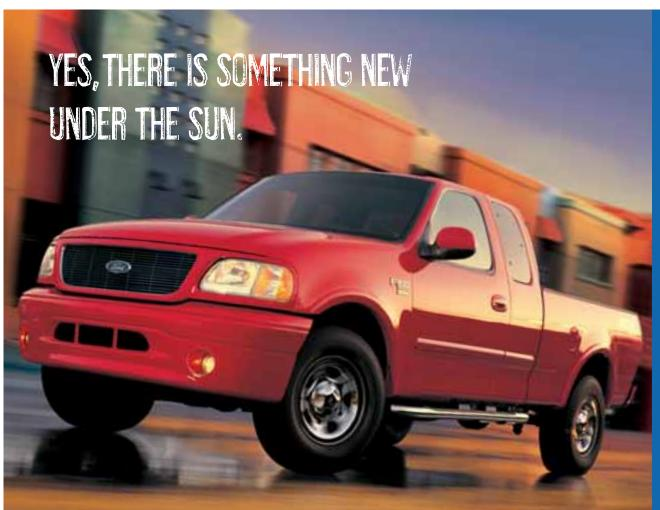
(Available Fall 2002.)





XLT SuperCab 4x4 with optional FX4 Off-Road Equipment Group and Bright Red/Dark Shadow Grey Metallic two-tone.

F-150 FX4 OFF-ROAD We did, too. There's no harm in it and, besides, it's fun to do what others just don't have the guts for. That's why we went way off-road to create a pickup that can eat mud for breakfast, snack on rocks for lunch, and wash it all down with a couple feet of mountain river water in the afternoon. FX4 Off-Road comes with skid plates that'll help protect the fuel tank, transfer case and front crossmember (a). FX4 also comes equipped with heavy-duty Rancho* shocks all around (b). Hey, dinner's served.










INTRODUCING THE NEW F-150 STX How young are you? Well, quite frankly, it doesn't really matter. All you have to do is love brawny full-size pickups that happen to be carrying an award-winning Kenwood® CD/MP3 receiver (a) with MegaMotion™ LCD display. There's only one. The new 2003 F-150 STX. From its black, billet-styled grille to its 17" flashy chrome wheels (b), STX has you and fun written all over it. Think of it as an extreme party on four wheels. (Available Fall 2002.)

XLT SuperCab 4x4 with optional STX Edition in Bright Red.







Above is the awesome Triton™ 5.4L V8. Credentials? Besides the millions and millions of miles it has logged in the name of hard work, it has garnered one of the most highly coveted awards in the business, being one of *Ward's AutoWorld's* Ten Best Engines, *6 years in a row.* It's optional on the F-150 but, if you happen to encounter the really big challenges on a daily basis, this is the one to have under your right foot. Rated at 260 hp and 350 lb.-ft. of pullin', pushin', and carryin' torque, it's the right choice. The incredible 5.4L is also offered in a bi-fuel as well as a dedicated natural gas version. The F-150 is the cleanest-burning dedicated-CNG full-size pickup on the planet. Also available is the 4.6L Triton V8 at 231 hp. It's designed for almost anything that happens to be thrown your way. Standard engine on XL is the 202 hp 4.2L V6. Hard working. Proven. Economical. And, of course, 100% Built Ford Tough. The specially designed 4-speed automatic transmission shown above and to the left is integral to the performance of our 7700-lb. Payload Groups. Like all of our transmissions, it's crucial in changing all that pent-up horsepower into turning, churning, road-grabbing, meaningful power that'll surely move you and whatever you're hauling.

ONLY ONE TRUCK ENGINE HAS POWERED ITS WAY ONTO WARD'S AUTOWORLD'S TEN BEST ENGINES LIST 6 YEARS IN A ROW.

SPECIFICATIONS

STANDARD FEATURES

Safety/Security

Airbags* – Driver and right-front passenger

Alert chimes – Headlamps-on, key-in-ignition, safety belt, door ajar Belt-Minder™ safety belt reminder

Brake/shift interlock (with automatic transmission)

Fuel pump inertia shutoff switch

Height-adjustable safety belts – Front (Regular Cab, XL SuperCab and SuperCrew)

LATCH – Lower anchors and tether anchors for child safety seats
Passenger airbag deactivation switch (Regular and SuperCab models)
Safety belt energy management retractors – Front outboard

Safety belt pretensioners - Front

SecuriLock™ – Passive anti-theft system

Side intrusion door beams

Mechanical

2-speed manual shift-on-the-fly 4-wheel-drive system (4x4 models only)
4-wheel power disc brakes with anti-lock braking system (ABS)
100,000-mile tune-up interval**

Battery saver

Brake dynamic rear proportioning (DRP)

Fail-safe engine cooling system

Fuel tank – 25-gallon capacity with 51/2' and 61/2' cargo boxes (24.5-gallon capacity with Regular Cab 4x4 with 61/2' box),

30-gallon capacity with 8' cargo box

Gas-pressurized shock absorbers

Hood open assist mechanisms

Lightweight aluminum hood with underhood light

Power steering

Spare tire with lock

Stabilizer bar – Front

Stainless steel exhaust system (major components)

Suspension – Front: independent Short/Long Arm (SLA);

rear: 2-stage leaf springs

Trailer tow - 4-pin connector

Interior

Air conditioning

Assist handles

Coat hooks – 2

Cupholders – 2 on instrument panel

Front dome light with dual map lights

Front door map pockets

Power points – 1 in front (all models), 1 in rear (SuperCrew models)

Exterior

Box rail and tailgate top moldings

Bumpers - Chrome front and rear step

Cargo box light – Integrated into center high-mounted stoplamp

Cargo box tie-downs - 4 in cargo box

Headlamps – Aerodynamic halogen

Quick-release tailgate

Solar tinted glass

Stake-bed pockets (not available with Flareside or SuperCrew models)

Styleside bed

Windshield wipers - Interval

*Always wear your safety belt and always deactivate the passenger airbag when using a rear-facing child safety seat with Regular Cab and SuperCab models. Always wear your safety belt and always secure children in the rear seat with SuperCrew models.
**Under normal driving conditions with regular fluid and filter changes.

MODEL-SPECIFIC FEATURES/OPTIONS

			XL
			XLT
			Lariat
_	_		Mechanical
			4.2L OHV 12-valve V6 engine [†]
			4.6L SOHC 16-valve Triton™ V8 engine ⁺⁺
			5.4L SOHC 16-valve Triton V8 engine
		_	5-speed manual transmission
			4-speed automatic transmission (standard on SuperCrew)
	_	_	16" grey styled-steel wheels
		_	16" polished aluminum wheels
_		_	16" cast aluminum wheels
	_	_	16" 7-lug Argent Grey styled-steel wheels§
_			16" 7-lug chrome styled-steel wheels§
_	_		17" chromed steel wheels
_			17" 5-spoke cast aluminum wheels
		_	17" 10-spoke cast aluminum wheels
			P235/70R16 all-season BSW tires
			P235/70R16 all-season OWL tires
ö			P255/70R16 all-season BSW tires (standard on XLT SuperCrew 4x2)
			P265/70R17 all-terrain OWL tires (standard on Lariat 4x4)
$\overline{}$			
			P255/70R16 all-terrain OWL tires
			LT245/75R16D all-season BSW tires
_			P275/60R17 all-season OWL tires (standard on Lariat 4x2)
_			LT265/70R17 all-terrain OWL tires
		_	P255/70R16 all-season OWL tires (standard on XLT SuperCrew 4x4)
			LT245/75R16D all-terrain OWL tires
_			Electronic shift-on-the-fly 4-wheel-drive system (standard on
			SuperCrew 4x4)
			Higher ratio rear axle
			Limited slip rear axle
			Skid plates (4x4 models only)
			Seating
			Bench seat – Cloth
_			
	_		Bench seat – Vinyl
		_	Cloth 40/60 split bench with adjustable driver and front passenger
	_		lumbar support
_		_	Cloth captain's chairs with adjustable driver and front passenger
			lumbar support
_	—		Leather-trimmed 40/60 split bench with adjustable driver and front
			passenger lumbar support ^{§§}
—	_		Leather-trimmed captain's chairs with adjustable driver and front
			passenger lumbar support§§
_			Heated driver and front passenger seats
_	_		Leather seating surfaces§§
			Power driver's seat
			Rear split bench – Flip-up (SuperCab), fold-down (SuperCrew)
_	_		
			Interior
_	_		Air conditioning – With electronic automatic temperature control
	_	_	AM/FM stereo with cassette and digital clock
		_	AM/FM stereo with single CD and digital clock
			AM/FM stereo with single CD/cassette and digital clock
_			AM/FM stereo with 6-disc in-dash CD player and digital clock
_			Audiophile Sound System (SuperCrew only – late availability)
			Electrochromic auto-dimming rearview mirror
_			Floor covering – Black vinyl
-			Floor covering – Carpet (includes floor mats)

■ Standard ■ Select Availability □ Optional — Not Available

			XLI
			Lariat
			Interior (continued)
_	_		Homelink® universal transmitter and TravelNote® electronic message
		_	recording system
			Leather-wrapped steering wheel
			Overhead console – Includes compass, outside air temperature indicator
	_	_	(XLT only), sunglasses storage, and garage door opener storage
			(mini overhead console replaces full overhead console when moonroof
			is ordered)
			Power adjustable accelerator and brake pedals (standard on SuperCrew)
	í		Power door locks
			Power windows with one-touch-down driver's side feature
			Rear-seat video entertainment system (SuperCrew only)
			Rear storage bin (Regular Cab only – late availability)
			Speed control
			Tachometer
			Tilt steering wheel
	_	_	Visor vanity mirror – Right side only
			Visor vanity mirrors – Right and left sides
	_		Visor vanity mirrors – Illuminated
		_	·
			Exterior
		_	Regular Cab – 2 doors
			SuperCab – 4 doors
_			SuperCrew – 4 full-size doors
			61/2' Styleside cargo box (Regular Cab and SuperCab only)
			6 ¹ / ₂ ' Flareside cargo box (Regular Cab and SuperCab only)
			8' Styleside cargo box (Regular Cab and SuperCab only)
			5 ¹ / ₂ ' SuperCrew cargo box
			Autolamp – Automatic on/off headlamps
			Cab steps
			Fog lamps
		_	Grille/surround – Chrome (XL and XLT 4x2 models)
_		ш	Grille/surround – Color-keyed (XLT 4x4 and all Lariat models)
			Locking tailgate ^A
	_	_	Outside mirrors – Manual
_		_	Outside mirrors – Power
_	_		Outside mirrors – Power with integrated turn signals
_			Paint – Lower two-tone
_			Power moonroof
_			Privacy glass (rear doors and rear window)
			Rear defroster (SuperCrew only – late availability)
		_	Rear window – Manual sliding
_			Rear window – Power sliding
_			Remote keyless entry system
	_		Remote keyless entry system with keyless entry keypad
_			Step bars – Chrome tubular
_			SuperCrew bed extender
			Tow hooks – Front (4x4 models)
			Windshield wipers – Speed-dependent interval
*****	واطمائم	with Con	nasCab 41.4 CunasCab 41.2 IMD as CunasCaa

"Not available with SuperCab 4x4, SuperCab 4x2 LWB or SuperCrew.
"IStandard on XLT SuperCrew, SuperCab 4x4 and SuperCab 4x2 LWB.
SAvailable as part of 7700 Payload Group, !SRear seating surfaces are vinyl on SuperCab.
Available as part of the XL Convenience Group.

SPECIFICATIONS MODEL-SPECIFIC GROUPS

			XL
			XLT
			Lariat
			7700 Payload Group A (V8)* – Upgrades select model's GVWR to 7700 lbs. and GCWR
			to 13,500 lbs. for increased payload and towing
			7700 Payload Group B (V8)* – Upgrades select model's GVWR to 7700 lbs. and GCWR
			to 15,000 lbs. for increased payload and towing
	_	_	Convenience Group* – Includes speed control, tilt steering wheel and tailgate lock
_			FX4 Off-Road 4x4 Equipment Group – Includes 17" 5-spoke cast aluminum wheels (4),
			unique trim on XLT (Dark Shadow Grey lower two-tone paint optional, wheel-lip moldings,
			front bumper top cap), FX4 decal, Rancho heavy-duty shocks, skid plates (fuel tank, transfer case and front crossmember), 3.55 axle (3.73 axle with SuperCrew), optional
			limited slip axle is available, and stainless steel lug nuts
			Heritage Edition F-150 – Available on 139" WB XLT SuperCab Styleside only. Includes
			front black 40/60 split bench with accent color inserts (captain's chairs are optional),
			chrome grille surround with Dark Shadow Grey honeycomb grille insert, chrome tubular
			cab steps, unique black "F-150" front floor mats with rear floor mat, 5-spoke
			aluminum wheels, unique two-tone paint treatment and tape stripe, unique badging,
			black Ford bedliner, clear headlamps, park lamps and fog lamps, and accent-colored
			lower bumper valance
_	_		King Ranch F-150 – Available on SuperCab (Flareside only) and SuperCrew. Includes
			unique leather-trimmed captain's chairs with embossed King Ranch logo and 2-way
			headrest, front and rear leather-wrapped floor consoles, instrument panel center finish
			panel with simulated woodgrain, unique King Ranch embroidered front and rear floor
			mats, chrome tubular cab steps, 6-disc in-dash audio system, 10-spoke aluminum
		П	wheels, unique badging, tape stripes and paint treatment (late availability) Lariat Upgrade – Includes chrome tubular cab steps, power sliding rear window,
			simulated woodgrain instrument panel center finish panel and door power switch plates
			(SuperCrew only – late availability)
		_	Payload Group #3 – Upgrades GVWR to 6600 lbs. with V8 engine and includes
			3.55 axle, heavy-duty springs, and P255/70R16 all-season BSW tires (available on
			Regular Cab 4x2 models only)
_			Rear-Seat Video Entertainment System – Includes 4-head stereo hi-fi videocassette
			player with remote control (mounted in floor console), high-performance 6.4" flip-down
			overhead color LCD screen, media control panel with touch controls, two sets of headphones
			and three headphone jacks, video and audio jacks that connect video games to system
			(only available with SuperCrew, not available with front split-bench seat or moonroof)
			Snow Plow Prep Group – Included with 4x4 7700 Payload Group A
Ш		_	STX Edition F-150* – Includes P275/60R17 all-season OWL tires on 4x2, P265/70R17
			all-terrain OWL tires on 4x4, includes front Dark Graphite 40/60 split-bench seat, Kenwood® AM/FM stereo with single CD/MP3 player, body-colored bumpers, front
			bumper fascia, wheel-lip moldings, mirror caps, and grille surround with chrome ring
			and black billet-style grille insert, chrome tubular cab steps, 17" chrome styled-steel
			wheels (4), STX decals, clear headlamps, park lamps and fog lamps, and 3.55 axle
			(late availability)
			"Top Three" Accessories Group* – Includes color-keyed molded running boards,
			wraparound hood wind deflector, and a hard plastic bedliner
			Trailer Tow Group – Includes Class III receiver with 7-pin wiring harness, heavy-duty
			shocks, heavy-duty battery and an auxiliary transmission oil cooler
✓ Sele	ct Avai	lability	□ Optional — Not Available

		LT
	La	ariat
	G	Jork Truck Group* – Replaces standard XL features: chrome bumpers replaced with irey, chrome wheel hub ornament replaced with Grey, chrome grille surround replaced with Grey, cloth bench seat replaced with vinyl (deletes air conditioning, which is vailable as a stand-alone option)
	— XI ca P: w to	L Sport Group** – Includes color-keyed grille insert and surround, bumpers and top ap, mirror caps, 40/60 split-bench seats with unique material and sew style, 255/70R16 all-season OWL tires (all-terrain optional on 4x4), polished 16" aluminum rheels, 3.55 rear axle, "Sport" decal on 4x2, "4x4 Sport" decal on 4x4, fog lamps, ow hooks and tachometer on 4x4 (includes black leather-wrapped steering wheel when optional Convenience Group is ordered)
	re ca ti	LT Sport Group** – Includes Grey "mesh" grille with color-keyed surround, front and ear bumpers, bumper top cap and mirrors, 40/60 split-bench seats or optional aptain's chairs with unique material and sew style, P275/60R17 all-season OWL ires on 4x2, P265/70R17 all-terrain OWL tires on 4x4, 17" 10-spoke cast aluminum wheels (4), 3.55 rear axle, "Sport" decal on 4x2, and "4x4 Sport" decal on 4x4
	AI ORD	ab and SuperCab only. **Available on Regular Cab (120" WB) and SuperCab (139" WB) only.
Ford off	ers these	and other Limited Production options through certified dealers to qualified ts only. See your Ford Dealer for restrictions and qualifications.
CUSTOIL		XL
CUSTOTIR		
Custome		XLT

(LPG) or gasoline/natural gas (CNG – available Winter 2003)

Carpet/floor mat delete - Replaced with black vinyl mat

dedicated natural gas (CNG) only

LT245/75Rx16D all-terrain BSW tires (5)
 P255/70Rx16SL all-terrain BSW tires (5)
 LT245/75Rx16D all-season BSW tires (5)
 P255/70Rx16SL all-season BSW tires (5)

Daytime running lights

☑ Ingine block heater

✓ Select Availability — Not Available

∠ License plate bracket – Front

5.4L V8 Natural Gas/Electronic 4-Speed Automatic O/D - SULEV compliant,

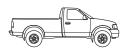
40/60 split bench with adjustable driver and front passenger lumbar support



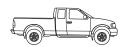
REGULAR CAB STYLESIDE 61/21 BOX



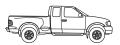
REGULAR CAB FLARESIDE 61/2 BOX



REGULAR CAB STYLESIDE 8' BOX



SUPERCAB STYLESIDE 61/2 BOX



SUPERCAB FLARESIDE 61/2' BOX



SUPERCAB STYLESIDE 8' BOX



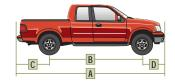
SUPERCREW 51/2' BOX

Competitive comparisons based on publicly available information and Ford certification data at time of printing. Some features discussed may be optional. Vehicles shown may contain optional equipment. Features shown may be offered only in combination with other options or subject to additional ordering requirements or limitations. Following publication of the catalog, certain changes in standard equipment, options and the like, or product delays, may have occurred which would not be included in these pages. Your Ford Dealer is the best source for up-to-date information. Ford Division reserves the right to change product specifications at any time without incurring obligations.

DIMENSIONS

Exterior	Regular Cab 4x2/4x4	SuperCab 4x2/4x4	SuperCrew 4x2/4x4
A. Overall length	482/484	482/484	4,2/4,4
5 ¹ / ₂ ' box			225.9"/226.2"
6 ¹ / ₂ ' box	206.9"/207.2"	225.5"/225.8"	
8' box	225.5"/225.8"	244.1"/244.4"	_
B. Wheelbase	220.0 1220.0	211.17211.1	
5 ¹ / ₂ ' box		_	138.5"/138.8"
6¹/₂' box	119.9"/120.2"	138.5"/138.8"	_
8' box	138.5"/138.8"	157.1"/157.4"	_
C. Overhang – rear			
5 ¹ / ₂ ' box	_	_	48.7"
6 ¹ / ₂ ' box	48.3"	48.3"	_
8' box	48.3"	48.3"	_
D. Overhang – front	38.7"	38.7"	38.7"
E. Overall width	79.3"/79.4"	79.3"/79.5"	79.1"/79.9"
F. Height	73.4"/76.2"	72.8"/75.5"	73.9"/76.9"
G. Ground clearance (rear axle)	8.0"/8.1"	7.3"/8.1"	8.0"
H. Loadfloor height	33.2"/36.3"	32.3"/34.9"	32.0"/35.0"
Ramp breakover angle (SWB)	17.4º/21.7º	14.7º/18.7º	14.7º/18.7º
J. Angle of departure (SWB)	16.2º/19.9º	16.1º/19.8º	17.0º/21.7º
K. Angle of approach (SWB)	18.5%26.0%	18.1º/25.8º	21.6º/28.4º
Interior			
1st Row			
Head room	40.8"	40.8"	39.8"
Shoulder room	63.8"	63.8"	63.7"
Hip room	61.0"	61.0"	59.8"
Leg room	40.9"	40.9"	41.0"
2nd row			
Head room	_	37.8"	39.8"
Shoulder room	_	63.8"	63.6"
Hip room	_	63.2"	58.0"
Leg room	_	32.2"	36.8"

Cargo Area	51/2' SuperCrew Box	6½' Styleside Box	61/2' Flareside Box	8' Styleside Box
Volume (cu. ft.)	44.2	58.6	50.2	72.6
Length at floor	70.2"	78.8"	78.8"	97.0"
Width at wheelhouse	50.0"	50.0"	50.0"	50.0"
Maximum inside width of box	57.7"	65.2"	59.7"	65.2"
Height with molding	20.2"	20.0"	20.0"	20.0"











ENGINES







4.6L SOHC Triton™ V8

	4.2L OHV V6	4.6L SOHC Triton V8	5.4L SOHC Triton V8	5.4L Supercharged*
Horsepower (hp @ rpm)	202 @ 4800	231 @ 4750	260 @ 4500	340 @ 4500
Torque (lbft. @ rpm)		293 @ 3500	350 @ 2500	425 @ 3250

^{*}Available on Ford Harley-Davidson™ F-150 only.

PAYLOAD/TOWING

F-150 PAYLOAD PACKAGE SELECTOR - Styleside

REGIJI AR CAR 4x2 STYLESIDE

Wheelbase (in.)	Engine	Max. Payload (lbs.)	GVWR (lbs.)	Tires (min.)
120	4.2L	2015	6050	P255/70Rx16SL all-season BSW
	4.6L	1965	6050	P235/70Rx16SL all-season BSW
	5.4L	1835	6050	P235/70Rx16SL all-season BSW
139	4.2L	1940	6050	P235/70Rx16SL all-season BSW
	4.6L	1855	6050	P235/70Rx16SL all-season BSW
	5.4L	1720	6050	P235/70Rx16SL all-season BSW
	4.6L	2325	6600	P255/70Rx16SL all-season BSW
	5.4L*	3100	7700	LT245/75Rx16D all-season BSW
SUPERCAB 4x2 STYL	ESIDE			
139	4.2L	1780	6050	P235/70Rx16SL all-season BSW
	4.6L	1695	6050	P235/70Rx16SL all-season BSW
	5.4L	1810	6300	P235/70Rx16SL all-season BSW
	5.4L	2970	7700	LT245/75Rx16D all-season BSW
157	4.6L	1520	6050	P235/70Rx16SL all-season BSW
	5.4L	1630	6300	P235/70Rx16SL all-season BSW
SUPERCREW 4x2				
139	4.6L	1660	6350	P255/70Rx16SL all-season BSW
	5.4L	1810	6600	P255/70Rx16SL all-season BSW
REGULAR CAB 4x4 S	TVI ESIDE			
120	4.2L	1705	6050	P235/70Rx16SL all-season BSW
120	4.6L	1815	6250	P235/70Rx16SL all-season BSW
	5.4L	1735	6300	P235/70Rx16SL all-season BSW
139	4.2L	1590	6050	P235/70Rx16SL all-season BSW
107	4.6L	1705	6250	P235/70Rx16SL all-season BSW
	5.4L	1620	6300	P235/70Rx16SL all-season BSW
	5.4L	2770	7700	LT245/75Rx16D all-terrain OWL
SUPERCAB 4x4 STYL		2770	7700	EIZ 10/7010/10D dir torrain owe
139	4.6L	1565	6250	P235/70Rx16SL all-season BSW
137	5.4L	1680	6500	P235/70Rx16SL all-season BSW
	5.4L	2625	7700	LT245/75Rx16D all-terrain OWL
157	4.6L	1400	6250	P255/70Rx16SL all-season BSW
107	5.4L	1515	6500	P255/70Rx16SL all-season BSW
CUDEDCDEW 4:-4	J.4L	1313	0300	1 230/ FORM TOOL dif-3cd30ff D3W
SUPERCREW 4x4	1.71	14/0	/500	DOEE/70D::1/CL -II 01/II
139	4.6L	1460	6500	P255/70Rx16SL all-season OWL
*NGV vehicle payload is 2	5.4L	1605	6750	P255/70Rx16SL all-season OWL

*NGV vehicle payload is 2645 lbs. and GVWR is 7650 lbs.

F-150 PAYLOAD PACKAGE SELECTOR - Flareside

DECIII AD CAR Av2 ELADESIDE

Wheelbase (in.)	Engine	Max. Payload (lbs.)	GVWR (lbs.)	Tires (min.)
120	4.2L	2005	6050	P255/70Rx16SL all-season BSW
	4.6L	1995	6050	P235/70Rx16SL all-season BSW
	5.4L	1820	6050	P235/70Rx16SL all-season BSW
SUPERCAB 4x2 FLAR	ESIDE			
139	4.2L	1770	6050	P235/70Rx16SL all-season BSW
	4.6L	1685	6050	P235/70Rx16SL all-season BSW
	5.4L	1800	6300	P235/70Rx16SL all-season BSW
REGULAR CAB 4x4 FI	ARESIDE			
120	4.2L	1690	6050	P235/70Rx16SL all-season BSW
	4.6L	1805	6250	P235/70Rx16SL all-season BSW
	5.4L	1720	6300	P235/70Rx16SL all-season BSW
SUPERCAB 4x4 FLAR	ESIDE			
139	4.6L	1555	6250	P235/70Rx16SL all-season BSW
	5.4L	1670	6500	P235/70Rx16SL all-season BSW

CONVENTIONAL TOWING

Maximum Loaded Trailer Weight (lbs.) - Automatic Transmission

		•						
	Axle	GCWR	Regul	ar Cab	Supe	erCab	Supe	rCrew
Engine	Ratio	(lbs.)	4x2	4x4	4x2 ·	4x4	4x2	4x4
4.2L OHV V6	3.31	9000	4600	_	4400	_	_	_
	3.55	10,000	5700	5300	5400	_	_	_
4.6L SOHC V8	3.08	10,000	2000	_	2000	_	_	_
	3.31	10,500	6100	5800	5800	5500	_	_
	3.55	11,500¹	_	_	_	_	_	6200
	3.55	11,500 ²	7100	6800	6800	6500	6500	_
	3.55	11,000³	_	6300	_	6000	_	_
	3.73	11,500 ⁴	_	_	_	_	_	6100
5.4L SOHC V8	3.31	12,000	7500	7200	7200	6900	_	_
	3.55	13,000 ²	8500	8200	8200	7900	7900	7600
	3.55	12,500 ³	_	7700	_	7400	_	7100
	3.73	12,500⁵	_	_	_	_	_	7100
	3.736	13,500	8800	8300	8500	8200	_	_
	4.107	15,000	8800	_	8500	_	_	_
5.4L NGV V8	3.73	11,000	5900	_	_	_	_	_
Maximum Loaded 1	railer Weight (lb	s.) – Manual Tr	ansmission					
4.2L OHV V6	3.08	6500	2000	_	2000	_	_	_
	3.31	7200	_	2500	_	_	_	_
	3.55	7800	3500	3200	3300	_	_	_
4.6L SOHC V8	3.08	6500	2000	_	2000	_	_	_
	3.31	7200	2900	2500	2600	2300	_	_
	3.55	7800	3500	3100	3200	2900	_	_

FIFTH-WHEEL TOWING

Maximum Loaded Trailer Weight (lbs.) - Automatic Transmission

Axle	GCWR	b SuperCab				
Engine	Ratio	(lbs.)	4x2	4x4	4x2	4x4
4.2L OHV V6	3.55	10,000	5700	5300	5400	_
4.6L SOHC V8	3.55	11,500 ²	7100	6800	6800	6500
	3.55	11,000 ³	_	6300	_	6000
5.4L SOHC V8	3.55	13,000²	8500	8200	8200	7900
	3.55	12,500 ³	_	7800	_	7400
	3.736	13,500	8800	8300	8500	8200
	4.107	15,000	8800		8600	

Note: Maximum loaded trailer weights shown. The combined weight of the towing vehicle (including hitch, passengers and cargo) and the loaded trailer must not exceed the Gross Combination Weight Rating (GCWR).

Note: See RV and Trailer Towing Guide for requirements and restrictions.

- 1 With 16" tires.
- $^{2}\mbox{With 16"}$ tires or 4x2 P275 17" tires.
- 3 With 4x4 P265 or LT265 17" tires.
- 4With 17" tires.
- ⁵With 17" tires (late availability).
- Available with 7700 Payload Group A only, Group A includes the necessary equipment (72 amp hr. battery, upgraded radiator 1.42" core thickness, 14-plate auxiliary automatic transmission oil cooler and heavy-duty shock absorbers with 4x4) to tow the maximum trailer weights listed above.

"Available with 7700 Payload Group B only. Group B includes the necessary equipment (72 amp.-hr. battery, upgraded radiator – 1.42" core thickness, 22-plate auxiliary automatic transmission oil cooler and heavy-duty shock absorbers) to tow the maximum trailer weights listed above. Group B also includes the Class III Trailer Towing Group which adds the frame-mounted hitch receiver and 7-pin trailer wring harness and connector.

Expedition XLT in True Blue Metallic. Ouray, Colorado in umber, brown and sky blue.

PAINT AND TRIM COLORS



16" Grey Styled-Steel Wheel



16" Polished Aluminum Wheel



16" Cast Aluminum Wheel



16" Argent Grey Styled-Steel Wheel 7-Lug



16" Chrome Styled-Steel Wheel 7-Lug





17" 5-Spoke Cast Aluminum Wheel



17" 10-Spoke Cast Aluminum Wheel

INTERIOR/EXTERIOR COMBINATIONS

			Medium Parchment
			Medium Graphite
			Dark Graphite
			XL/XLT
			Oxford White
-	_	_	Arizona Beige Metallic
			Bright Red
			Burgundy Red Metallic*
	_		Estate Green Metallic (XLT only)
			Dark Highland Green Metallic
			True Blue Metallic
_			Silver Metallic
			Dark Shadow Grey Metallic
			Black
-		_	Oxford White/Arizona Beige Metallic
			Oxford White/Silver Metallic
		_	Bright Red/Arizona Beige Metallic
_			Bright Red/Silver Metallic
		_	Burgundy Red Metallic*/Arizona Beige Metallic
			Burgundy Red Metallic*/Silver Metallic
			Dark Highland Green Metallic/Arizona
			Beige Metallic
			Dark Highland Green Metallic/Silver Metallic
			True Blue Metallic/Arizona Beige Metallic
			True Blue Metallic/Silver Metallic
			Dark Shadow Grey Metallic/Silver Metallic
			Black/Arizona Beige Metallic
			Black/Silver Metallic
			XL/XLT Sport Group
			Oxford White
			Bright Red
			Silver Metallic
			Black
			Didok
			XLT FX4 Off-Road Group
			Oxford White
			Bright Red
			Burgundy Red Metallic*
			True Blue Metallic
			Silver Metallic
			Black
			Oxford White/Dark Shadow Grey Metallic
			Bright Red/Dark Shadow Grey Metallic
			Burgundy Red Metallic*/Dark Shadow
			Grey Metallic
			True Blue Metallic/Dark Shadow Grey Metallic
			Silver Metallic/Dark Shadow Grey Metallic
			Black/Dark Shadow Grey Metallic

*New for 200	١2

Medium Graphite Dark Graphite Lariat/Lariat FX4 Oxford White Arizona Beige Metallic Bright Red Burgundy Red Metallic Estate Green Metallic Dark Highland Green Metallic True Blue Metallic Dark Shadow Grey Metallic Black Oxford White/Arizona Beige Metallic Bright Red/Arizona Beige Metallic Bright Red/Silver Metallic Bright Red/Silver Metallic	
Lariat/Lariat FX4 Oxford White Arizona Beige Metallic Bright Red Burgundy Red Metallic Estate Green Metallic Dark Highland Green Metallic True Blue Metallic Dark Shadow Grey Metallic Black Oxford White/Arizona Beige Metallic Dright Red/Arizona Beige Metallic	
Oxford White Arizona Beige Metallic Bright Red Burgundy Red Metallic* Estate Green Metallic Dark Highland Green Metallic True Blue Metallic Dark Shadow Grey Metallic Black Oxford White/Arizona Beige Metallic Bright Red/Arizona Beige Metallic	
Oxford White Arizona Beige Metallic Bright Red Burgundy Red Metallic* Estate Green Metallic Dark Highland Green Metallic True Blue Metallic Dark Shadow Grey Metallic Black Oxford White/Arizona Beige Metallic Bright Red/Arizona Beige Metallic	
Arizona Beige Metallic Bright Red Burgundy Red Metallic* Estate Green Metallic Dark Highland Green Metallic True Blue Metallic Dark Shadow Grey Metallic Black Oxford White/Arizona Beige Metallic Dright Red/Arizona Beige Metallic	
Bright Red Burgundy Red Metallic* Estate Green Metallic Dark Highland Green Metallic True Blue Metallic Dark Shadow Grey Metallic Black Oxford White/Arizona Beige Metallic Dright Red/Arizona Beige Metallic	
Burgundy Red Metallic* Estate Green Metallic Dark Highland Green Metallic True Blue Metallic Dark Shadow Grey Metallic Black Oxford White/Arizona Beige Metallic Dright Red/Arizona Beige Metallic	
Estate Green Metallic Dark Highland Green Metallic True Blue Metallic Dark Shadow Grey Metallic Black Oxford White/Arizona Beige Metallic Oxford White/Silver Metallic Bright Red/Arizona Beige Metallic	
Dark Highland Green Metallic True Blue Metallic Dark Shadow Grey Metallic Black Oxford White/Arizona Beige Metallic Oxford White/Silver Metallic Bright Red/Arizona Beige Metallic	
True Blue Metallic Dark Shadow Grey Metallic Black Oxford White/Arizona Beige Metallic Oxford White/Silver Metallic Bright Red/Arizona Beige Metallic	
Dark Shadow Grey Metallic Black Oxford White/Arizona Beige Metallic Oxford White/Silver Metallic Bright Red/Arizona Beige Metallic	
Black Oxford White/Arizona Beige Metallic Oxford White/Silver Metallic Bright Red/Arizona Beige Metallic	
Oxford White/Arizona Beige Metallic Oxford White/Silver Metallic Bright Red/Arizona Beige Metallic	
Oxford White/Silver Metallic Bright Red/Arizona Beige Metallic	
■ Bright Red/Arizona Beige Metallic	
= Bright Hour Hizona Borgo motamo	
Bright Red/Silver Metallic	
■ Burgundy Red Metallic*/Arizona Beige Metal	allic
■ Burgundy Red Metallic*/Silver Metallic	
■ Dark Highland Green Metallic/Arizona	
Beige Metallic	
Dark Highland Green Metallic/Silver Meta	allic
True Blue Metallic/Arizona Beige Metalli	ic
True Blue Metallic/Silver Metallic	
Dark Shadow Grey Metallic/Silver Metall	lic
■ Black/Arizona Beige Metallic	
■ Black/Silver Metallic	

Castaño Leather

King Ranch
Oxford White/Arizona Beige Metallic
Chestnut Metallic/Arizona Beige Metallic
Estate Green Metallic/Arizona Beige Metallic
Charcoal Blue Metallic/Arizona Beige Metallic
Black/Arizona Beige Metallic

		Ebony/Medium Parchment
		Ebony/Burgundy Red
		Ebony/Dark Graphite
_		Heritage Edition F-150
		Arizona Beige Metallic
-		

