

THIS IS the compact car that is taking a stance.

Poised, confident and ready to take on the world.
Choose Eco for the best highway mileage
of any gas engine in America:
Surprisingly roomy. Perfectly appointed.
It's time to take one out for a spin and

CRUZE.











WHAT WOULD YOU LIKE PEOPLE EVERYWHERE TO NOTICE ABOUT CRUZE?

We want them to see in its execution, a level of richness uncommon in this segment. We want them to see a premium presence as it goes down the road. But most of all, we wanted Cruze to have midsize car sophistication in its proportion and stance.

HOW WOULD YOU DESCRIBE ITS PRESENCE?

One of the great things when you see Cruze on the road is the stance of the car. The tire position is right out there on the fender, there's no wasted space or gaps. The body is highly sculpted, rich in bodyside drama with broad expanses of uncluttered surfacing. It communicates aerodynamics. It communicates quality in its execution.

NOW THAT CRUZE IS ON THE ROAD, WHAT IS YOUR REACTION WHEN YOU SEE ONE?

Cruze is a beautiful car. When I walk up to Cruze I'm drawn to the front end immediately. The lamps are swept back across the fenders. The strong Chevrolet grille is unmistakable. You walk around Cruze and see it's very sculpted. Very taut. It's elegant and rich in its look and stance. And these things are timeless.





















- I. NAVIGATE WITH ONSTAR.® Arrive at your destination via the convenience of OnStar Turn-by-Turn Navigation,² standard for six months. Simply tell a trained OnStar Advisor where you'd like to go and directions are sent to the available COLOR TOUCH RADIO WITH NAVIGATION,¹ displayed on a 7″ diagonal screen. Download directions from MapQuest® or Google Maps³ through eNavSM and save even more time.
- **2. PLUG IN.** Insert your iPod, $^{@4}$ MP3 player or music-loaded flash drive into the available **USB PORT.** Your content will fully integrate with the audio system for a personal playlist.
- 3. LINK TO INNOVATION. Download the ONSTAR REMOTELINK™ mobile app⁶ to your smartphone and enjoy the convenience of locking and unlocking your doors and starting the engine, all remotely. Suppose you want to schedule a service appointment or create a reminder to help you remember where you parked your car. Cruze has its own app called MYCHEVROLET. All the power you want. In the palm of your hand.
- **4. ROCK FROM COAST TO COAST.** Listen to commercial-free channels and find exclusive programming with **SIRIUSXM SATELLITE RADIO**, standard for three months.

 $5. \, START \, A \, KEYLESS \, REVOLUTION. \, As you walk \, up \, to \, the \, door \, of \, your \, Cruze, \, the \, key \, fob \, automatically \, disarms \, the \, security \, system, \, unlocking \, the \, door \, when \, you \, pull \, the \, door \, handle. \, Once \, inside, \,$

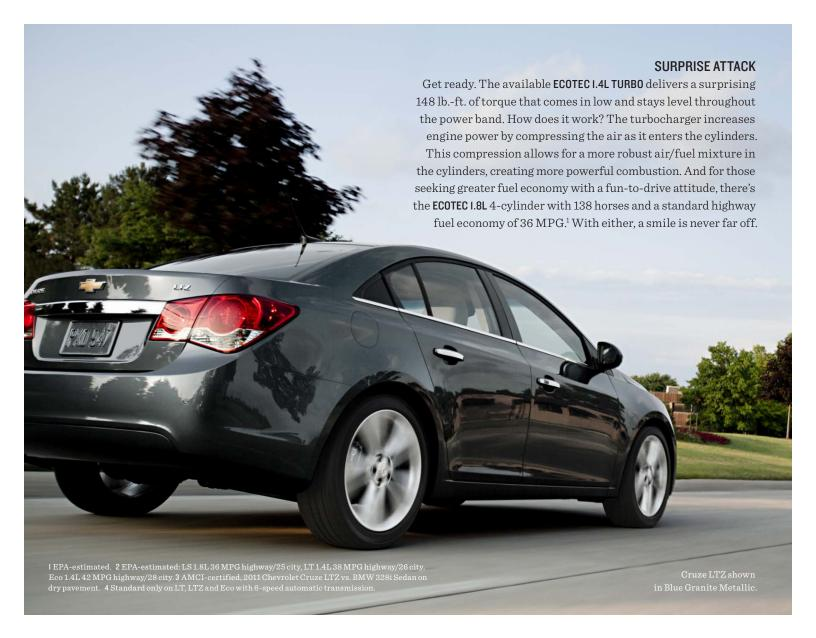
even if your key fob is in your pocket or purse, place your foot on the brake, press the

chevy.com/cruze

available PUSH-BUTTON START, and the engine will turn on.

6. PUSH AND PLAY. Nine strategically placed speakers pump out the kind of sound that's made Pioneer® a favorite among audio enthusiasts. Revel in high-frequency tweeters, a live staging center-channel speaker and two 6"x 9" subwoofers. This available 250-WATT PIONEER PREMIUM SOUND SYSTEM turns Cruze into a mobile sound studio.









6-SPEED EXHILARATION

Manual or automatic. Each has its benefits. What they both share is the unending grin you can only get from a 6-speed transmission. So besides the obvious, what is the difference between the two systems? The 6-speed manual is standard on Cruze LS, LT and Cruze Eco (shown above) models and offers multiple overdrive gears for optimal fuel efficiency. Synchronizers allow for the short, quick throws car aficionados love when shifting. The 6-speed automatic is available on the LS, LT and Eco, and standard on LTZ models. Even though it's an automatic, this system doesn't compromise on fun and offers technology that lets you feel the thrill of shifting.

RAZOR-SHARP HANDLING

Cruze may be new to the performance world, but it can certainly hold its own against a certain legendary European sedan. According to a respected independent auto testing firm, Cruze LTZ outcorners a BMW 328i. What makes Cruze LTZ so formidable? First up, a Z-link rear suspension helps Cruze keep its composure through curves. Next, rack-mounted electric-assist power steering enhances responsiveness. Finally, an 18-inch wheel and tire combination helps provide plenty of grip. All of which makes an impression that sticks with everyone.



From working on his first car, a '76 Chevy Vega, to a position as Manager, Quality Engineering at the Lordstown, Ohio, plant, Darren Ford is proof that you can make a career out of your passion.

DARREN FORD MANAGER, QUALITY ENGINEERING



PRECISE MONES

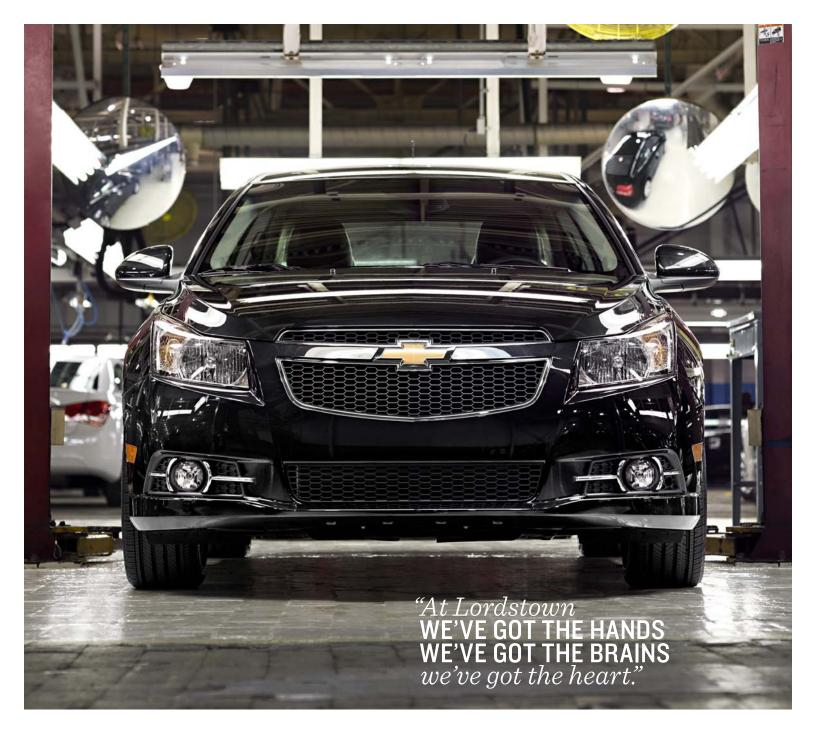






Darren Ford is very proud that his highly integrated team is dedicated to assembling Cruze. In fact, every Cruze sold in the United States comes out of Lordstown. It's an accomplishment he sums up this way: "At Lordstown we've got the hands, we've got the brains, we've got the heart."

I Assembled in Lordstown, Ohio, of U.S. and globally sourced parts.



"One of the things that's cool about working in an assembly plant is that you have a group of people coming together with a focused mindset to do everything to the best of their ability. A good example was this one gentleman who worked the second shift. I'll never forget this guy. He was on a very critical operation. His job was to make this cable for a manual transmission and get these components to snap together properly. You had to reach down, reach under—it was awkward. So the guy came back and said, 'I have a better idea.' He goes home over the weekend and designs a tool in his garage. He reviews it with me, and my jaw just dropped. It was a tool that automatically snaps everything together. That was creative. We copied it across all three shifts."

Commitment also comes in the form of quality assurance. "There are at least 13 verification stations; they're like quality check stations. There's the wheel alignment check, the roll test, the squeaks and rattles check. We try to duplicate what you would see in a couple of years' worth of use in a couple of minutes or a couple of seconds."

But the day that really stood out for Darren Ford was when the 2011 Cruze received a 5-star Overall Vehicle Score crash safety rating. "When that number was announced, I remember the feeling. It was amazing."

KEN BONELLO SAFETY ENGINEER



Ken Bonello has a passion for Safety Engineering. He and his colleagues have crashed hundreds of cars—and designed thousands of complex computer models to help ensure that Chevy vehicles are safe. Here, Bonello expounds on his experience helping to develop the first compact car to offer ten standard air bags. ¹

"For Cruze, we crashed dozens of prototypes. It's always exciting. You're standing behind the safety glass, heart pumping. But those are the best days because you figure out if you got it right, or you learn something that helps you make a safer car; it's all worth it."

Bonello says safety systems have many components. "Cruze is the first car in its segment to offer ten standard air bags.¹ Most people are familiar with six. Cruze has additional knee air bags in the front seating positions, which provide restraint to your lower body and lower legs. In the rear, we put in outboard rear-seat side air bags. Approximately sixty-four percent of the body structure of Cruze is high-strength steel, which we utilize in selective areas. Panic Brake Assist is a system that detects if there's an urgent stopping condition. It can sense how the pedal is depressed and provides a quick additional braking boost to help keep you out of danger. Another set of sensors can detect if the vehicle is entering a rollover condition, and if so, will deploy the side-impact head-curtain air bags."

But safety is more than systems, it's a point of view. "People who develop safety engineering really believe in what they're doing. It's fun. You get to play with cars, crash cars into walls, but ultimately you're helping to save people's lives. There's a lot of art that goes into designing a safe vehicle. It's not like there is a formula that you can crank out and say, 'Here's my safe car.' It requires a lot of strategy, a lot of intelligent thinking. It's quite a challenge. But if you believe in what you're doing, you're going to put all your effort into it."

I Air bag inflation can cause severe injury or death to anyone too close to the air bag when it deploys. Be sure every occupant is properly restrained.




RUNS DEEP

A safety philosophy that







BEFORE

What's the best safety philosophy? Avoid a collision in the first place. That's why we've equipped Cruze with numerous safety features, including the STABILITRAK® ELECTRONIC STABILITY CONTROL SYSTEM WITH TRACTION CONTROL. On slippery surfaces, StabiliTrak helps you stay the course by detecting the difference between the path being steered and the direction the vehicle is actually traveling. It then uses the brakes and, if necessary, adjusts engine torque to help you keep your Cruze on track. What's more, FOUR-WHEEL ANTILOCK BRAKES help maintain control and stability during hard braking by preventing wheel lockup. Other advancements you can count on—including DAYTIME RUNNING LAMPS and a TIRE PRESSURE MONITORING SYSTEM¹— are just a few of the ways we help you avoid trouble on the road.

DURING


Sometimes, however, trouble finds you. And if a moderate to severe collision does happen, Cruze is designed to respond quickly. Sensors throughout the vehicle determine how many of the TEN STANDARD AIR BAGS² deploy—including knee air bags for

the driver and front passenger, and side-impact head-curtain air bags. Adding to this protection, the cabin is reinforced with HIGH-STRENGTH STEEL throughout. Meanwhile, front and rear "crush zones" are designed to compress in a controlled manner, helping absorb and channel energy away from the cabin. But our protective measures don't end there.

AFTER

Should a collision occur, crucial information can be instantly relayed to the OnStar command center via **ONSTAR AUTOMATIC CRASH RESPONSE**. There, trained OnStar Advisors utilize GPS technology to pinpoint your exact location and can request that assistance be sent right away—even if you're unable to respond. It's part of **ONSTAR DIRECTIONS & CONNECTIONS** which is standard for six months, because nothing is more important than your safety.





SPECIFICATIONS

■ STANDARD □ AVAILABLE - NOT AVAILABLE

	LS	ILT	2LT	LT	ΖE	CO		LS	ILT	2LT	LTZ	EC0
EXTERIOR							INTERIOR (CONTINUED)					
Door handles: Body-color Chrome with keyless entry buttons	-	-		-	- I	-	Console: Center with sliding armrest, storage, front and rear 12-volt auxiliary power outlets, and dual cup holders					•
Foglamps	_	\square^3	\square^3			_	Cruise control: Steering wheel-mounted	_				•
Glass: Acoustic laminated windshield						-	Defogger: Rear window, electric					
Solar-Ray® light-tinted							Driver Convenience Package:					
Grille: Black insert with chrome surround Unique front fascia air dam and lower front grille air shutter	-	-		-		_	Six-way power-adjustable driver seat and Rear Park Assist		9			
Headlamps: Halogen composite with Automatic Exterior Lamp Control		•					Driver Information Center: Oil Life and Tire Pressure Monitors (excludes spare tire), outside temperature display, trip odometer and programmable menu functions					
Mirrors: Outside power-adjustable, manual-folding, black		_	_	_	-	_	Floor mats: Carpeted, front and rear		•	•		-
Outside power-adjustable, manual-folding, body-color Outside power-adjustable, heated, manual-folding, body-color	_	•			- !		Keyless access with keyless push-button start	_	_	\square^2		_
RS Appearance Package: Unique fascias, rocker moldings, rear spoiler, foglamps, and uplevel instrument cluster			_		1		Lighting: Ambient LED backlighting on center instrument panel					•
ENGINES/CHASSIS				_			Rear Park Assist	_	\Box^{10}			\Box^{10}
Engines: ECOTEC 1.8L DOHC 4-cylinder with 138 hp							Remote Keyless Entry			•		•
and 125 lbft. of torque		_	-	_		_	Remote vehicle starter system	_	$\Box^{2,1}$) D ²		□ ^{2,10}
ECOTEC 1.4L turbocharged 4-cylinder with 138 hp and 148 lbft. of torque		_	_			_	Steering column: Tilt and telescopic					-
Steering: Power, electric-assisted, rack-mounted	_	•	•				Steering wheel: Mounted audio controls Leather-wrapped with Polar Silver accents	□ ⁷			-	-
Suspension: Front, independent MacPherson struts							Sunroof: Power, tilt/sliding	_	\Box ¹¹			_
Rear, compound crank with Z-link Sport-tuned suspension	_	_				\square^2	SEATING					
Transmissions: 6-speed automatic; electronically controlled with overdrive 6-speed manual 6-speed manual with Eco gear set	□■−	□ ■ -	□ ■ -	-		□ - ■	Front buckets with reclining seatbacks and adjustable head restraints; six-way manual adjustable passenger, rear 60/40 split-folding with adjustable head restraints for outboard seating positions; Premium Cloth			_	_	
SAFETY & SECURITY							Leather-appointed front and rear	-	-		•	-
Air bags: ⁴ Driver and front passenger frontal with							Six-way manual-adjustable driver			_	_	
Passenger Sensing System; front seat- and rear seat-mounted side-impact, and roof rail head-curtain for front and rear							Six-way power-adjustable driver	_	□ ¹⁰			□ ¹⁰
outboard seating positions; driver and front passenger knee							Heated front seats with three warmth settings	-	-		•	
Brakes: Four-wheel antilock (front disc/rear drum)			-	_	- 1	•	AUDIO SYSTEMS					
Four-wheel antilock (front/rear disc)			_				AM/FM stereo, CD player, MP3 playback	_	_	_	_	_
Daytime Running Lamps Door locks: Power-programmable with lockout protection and rear child safety locks	•	•	-			-	AM/FM stereo, CD player, MP3 playback, GPS navigation system ¹² with touch-screen 7" diagonal color display	_	_			
OnStar with Directions & Connections ⁵	-		_	_								-
for the first six months including Turn-By-Turn Navigation						-	Pioneer premium sound system: 250-watt, nine-speaker	_				
StabiliTrak Electronic Stability Control System							SiriusXM Satellite Radio ¹³ with three trial months	•		•	•	-
with Traction Control		-					USB port ⁸	\square^7				
Tire Pressure Monitor (excludes spare tire)							WHEELS					
Vehicle theft-deterrent system with anti-theft alarm and engine immobilizer							16" steel wheels with silver-painted wheel covers		-	-	-	_
INTERIOR	_		_			_	16" five-spoke machined-face alloy	_		_	_	_
All-Star Edition: Pioneer® premium sound system with							17" five-spoke flangeless alloy	_	-		_	_
nine speakers, and power tilt/sliding sunroof			_				17" fifteen-spoke forged-aluminum wheels with ultra-low rolling resistance tires	_	_	_	_	
Bluetooth® wireless technology6 for select phones		•				_	18" split five-spoke silver-painted alloy	_	_	_	_	
Climate control: Single-zone, manual Single zone, automatic	_	_			- ! .	_	Compact spare tire and spare wheel;					
Connectivity Package: Bluetooth wireless technology ⁶							includes jack and lug nut wrench					\square^2
for select phones, USB port $^{\rm s}$ and steering wheel-mounted audio controls		_	_	_		_	Tire sealant and inflator kit	_	_	_	_	•

I Requires available keyless access with keyless push-button start. 2 Requires available 6-speed automatic transmission. 3 Requires available RS Appearance Package. 4 Always use safety belts and child restraints. Children are safer when properly secured in a rear seat in the appropriate child restraint. See the Owner's Manual for more info. 5 Visit onstancom for coverage map, details and system limitations. Services vary by model and conditions. 6 Go to gm.com/bluetooth to find out which phones are compatible with the vehicle. 7 Requires available Connectivity Package. 8 Not compatible with all devices. 9 Also includes remote vehicle starter system when 6-speed automatic transmission is ordered. 10 Requires available Driver Convenience Package. II Requires available All-Star Edition. 12 Map coverage excludes Puerto Rico, the Virgin Islands and portions of Canada. 13 Requires a subscription sold separately by SiriusXM after three-month trial. Available only in the 48 contiguous United States and Washington, D.C. Visit siriusxm.com for details. 14 Cargo and load capacity limited by weight and distribution.

MAXIMUM CAPACITIES

EPA-ESTIMATED FUEL ECONOMY

Eco 1.4L Manual
Eco 1.4L Automatic
1.4L Manual
1.4L Automatic
1.8L Manual

1.8L Automatic

42 MPG highway / 28 city 39 MPG highway / 26 city 38 MPG highway / 26 city 38 MPG highway / 26 city 36 MPG highway / 25 city 35 MPG highway / 22 city

FUEL TANK (APPROXIMATE)	15.6 gallons (LS, LT, LTZ, Eco 6-speed automatic) 12.6 gallons (Eco 6-speed manual)
PASSENGER VOLUME	94.6 cubic feet/seats 5
CARGO VOLUME ¹⁴	15.4 cubic feet

DIMENSIONS







SELECT VEHICLE FEATURES

CRUZE LS

ECOTEC 1.8L DOHC 4-cylinder with 138 hp and 125 lb.-ft. of torque; 6-speed manual transmission

10 standard air bags⁴

StabiliTrak Electronic Stability Control System with Traction Control

SiriusXM Satellite Radio¹³ with three trial months

On Star Directions & Connections for six months including Turn-by-Turn Navigation

CRUZE ILT

 $In \ addition \ to \ or \ replacing \ LS \ features, 1LT \ includes:$

ECOTEC 1.4L turbocharged 4-cylinder with 138 hp and 148 lb. ft. of torque; 6-speed manual transmission

16" five-spoke machined-face alloy wheels

USB port⁸ and Bluetooth wireless technology⁶ for select phones

Leather-wrapped steering wheel with Polar Silver accents, mounted audio and cruise controls

CRUZE 2LT

In addition to or replacing 1LT features, 2LT includes:

17" five-spoke flangeless alloy wheels

Four-wheel antilock front/rear disc brakes

Leather-appointed with heated front seats and six-way power-adjustable driver seat

Sport-tuned suspension

CRUZE LTZ

 $In \ addition \ to \ or \ replacing \ 2LT features, \ LTZ \ includes:$

6-speed automatic transmission

 $Remote\,vehicle\,starter\,system$

18" split five-spoke silver-painted alloy wheels

 $Chrome\,door\,handles, heated\,outside\,rearview\,mirrors,$

auto-dimming inside rearview mirror and illuminated visor mirrors

Uplevel instrument cluster

Rear Park Assist

 $Keyless\ access\ with\ keyless\ push-button\ start$

CRUZE ECO

 $In \ addition \ to \ or \ replacing \ 1LT features, Eco \ includes:$

6-speed manual transmission with Eco gear set

17" fifteen-spoke forged-aluminum wheels with ultra-low rolling resistance tires

Unique front fascia air dam, lower front grille with active air shutter and rear spoiler and rear spoiler

DEALER-INSTALLED ACCESSORIES PERSONALIZE YOUR CRUZE AT CHEVY.COM/ACCESSORIES



17" Five-Spoke Chrome Accessory Wheels



Accessory Grille with Bright Chrome Finish Surround and Bright Silver-Painted Mesh



Doorsill Plates



Foglamps



Premium All-Weather Floor Mats

COLORS



 $Black\,Granite\,Metallic^1$



Blue Granite Metallic



Blue Topaz Metallic



Ice Blue Metallic



 $Crystal\,Red\,Tintcoat^{1,2}$



 $Victory\,Red^{2,3}$



Autumn Metallic



Gold Mist Metallic



Silver Ice Metallic



Summit White

FABRICS



Jet Black/Medium Titanium-Color Premium Cloth⁴



Jet Black Premium Cloth⁵



 $\begin{tabular}{ll} Medium Titanium-Color \\ Premium Cloth 5 \end{tabular}$



 $\begin{array}{c} \textbf{Jet Black/Sport Red} \\ \textbf{Premium Cloth}^5 \end{array}$



Jet Black Leather Appointments⁶



Jet Black/Brick Leather Appointments⁶



Cocoa/Light Neutral Leather Appointments⁶

WHEELS



16" Silver-Painted Wheel Cover (standard on LS)



16" Five-Spoke Machined-Face Alloy Wheel (standard on 1LT)



17" Fifteen-Spoke Forged-Aluminum Wheel (standard on Eco)



17" Five-Spoke Flangeless Alloy Wheel (standard on 2LT)



18" Split Five-Spoke Silver-Painted Alloy Wheel (standard on LTZ)

IMPORTANT INFORMATION

 ${\bf 100,000\text{-}MILE/5\text{-}YEAR\ TRANSFERABLE\ POWERTRAIN\ LIMITED\ WARRANTY.}\ Every\ 2012\ Chevy\ passenger\ car, light-duty\ truck,\ SUV\ and\ crossover\ comes\ with\ a\ 100,000\ -mile/5\ -year\ (whichever\ comes\ first)\ transferable\ Powertrain\ Limited\ Warranty.\ Plus,\ you\ get\ 100,000\ miles/5\ years\ (whichever\ comes\ first)\ of\ the\ 24/7\ Roadside\ Assistance\ Program,\ the\ Courtesy\ Transportation\ Program,\ and\ much\ more.\ See\ dealer\ for\ details.$

NEW VEHICLE LIMITED WARRANTY. GM vehicles registered in the U.S.A. are covered for 36,000 miles/3 years (whichever comes first). The complete vehicle is covered, including tires, towing to your nearest Chevrolet dealership and cosmetic corrosion resulting from defects. Repairs will be made to correct any vehicle defect, and most warranty repairs will be made at no charge. In addition, rust-through corrosion will be covered for 100,000 miles/6 years (whichever comes first). See dealer for details.

ENGINES. Chevrolet products are equipped with engines produced by GM Powertrain or other suppliers to GM worldwide. The engines in Chevrolet products may also be used in other GM makes and models.

ASSEMBLY. Chevrolet vehicles and their components are assembled or produced by different operating units of General Motors, its subsidiaries or suppliers to GM worldwide. We sometimes find it necessary to produce Chevrolet vehicles with different or differently sourced components than originally scheduled. Since some options may be unavailable when your vehicle is assembled, we suggest you verify that your vehicle includes the equipment you ordered and that, if there were changes, they are acceptable to you.

ONSTAR. On Star services require vehicle electrical system (including battery), wireless service and GPS satellite signals to be available and operating for features to function properly. On Star acts as a link to existing emergency service providers. Subscription Service Agreement required. Call 1-888-40NSTAR (1-888-466-7827) or visit onstar.com for On Star Terms and Conditions, Privacy Policy, details and system limitations.

A NOTE ON CHILD SAFETY. Always use safety belts and the correct restraint for your child's age and size. Even in vehicles equipped with the Passenger Sensing System, children are safer when properly secured in a rear seat in the appropriate infant, child or booster seat. Never place a rear-facing infant restraint in the front seat of any vehicle equipped with a passenger air bag. See the Owner's Manual and child safety seat instructions for more safety information.

IMPORTANT WORDS ABOUT THIS CATALOG. We have tried to make this catalog comprehensive and factual. We reserve the right, however, to make changes at any time, without notice, in prices, colors, materials, equipment, specifications, models and availability. Specifications, dimensions, measurements, ratings and other numbers in this catalog and other printed materials provided at the dealership or affixed to vehicles are approximations based upon design and engineering drawings, prototypes and laboratory tests. Your vehicle may differ due to variations in manufacture and equipment. Since some information may have been updated since the time of printing, please check with your Chevrolet dealer for complete details. Chevrolet reserves the right to lengthen or shorten the model year for any product for any reason or to start and end model years at different times. Certain vehicle features may lose their usefulness over time due to obsolescence from technological changes. Unless otherwise noted, all claims based on GM Compact Car segment and latest available competitive information. Excludes other GM vehicles.

SPARE TIRE INFORMATION. There is no standard jack or spare tire in the 2012 Chevrolet Cruze Eco. Your vehicle has a tire sealant and compressor kit that uses a liquid tire sealant to temporarily seal up to a one-quarter-inch puncture in the tread area of the tire. After using the tire inflator kit, it is recommended that you take the tire to an authorized retailer for inspection and repair as soon as possible, but at least within 100 miles of driving. The tire sealant cannot seal and inflate sidewall damage, punctures larger than one-quarter inch, or a tire that has unseated from the wheel. The sealant can only be used on one tire and for one time before its expiration date.

 $\textbf{FLEET ORDERS}. \ Some \ standard \ content \ may \ be \ deleted \ on \ fleet \ orders. \ See \ dealer \ for \ details.$

OWNER SERVICES. Chevrolet is committed to enhancing the ownership experience through a wide array of programs. For more information about 24-hour Roadside Assistance, Courtesy Transportation, Customer Assistance Center, Chevy Safety, marketing and incentives, visit chevy.com.

GMMOBILITY.COM (I-800-323-9935). GM Mobility sM offers financial assistance for eligible adaptive equipment to make automotive travel easier for persons with disabilities or special transportation needs. To learn more about special GM Mobility offers, visit gmmobility com

CHEVROLET OWNER CENTER (GMOWNERCENTER.COM/CHEVY). Register your vehicle with the Chevrolet Owner Center, and receive benefits such as online access to your vehicle Owner's Manual, maintenance schedule reminders, service history tracking, warranty and service information, safety information, special offers and privileges, and news and events.

GMCARDMEMBERSERVICES.COM. Did you know about the family of reward credit cards that can help you get a great deal on a new GM car, light-duty truck, SUV or crossover? With a GM reward card, you accrue earnings on every credit card purchase to use toward the purchase or lease of an eligible new GM vehicle. With three cards to choose from, you're sure to find one that suits you best.

GM, the GM Logo, Chevrolet, the Chevrolet Logo, and the slogans, emblems, vehicle model names, vehicle body designs and other marks appearing in this catalog are the trademarks and/or service marks of General Motors, its subsidiaries, affiliates or licensors. ©20II OnStar. All rights reserved. SiriusXM and all related marks and logos are trademarks of SiriusXM Radio Inc. and its subsidiaries. The Bluetooth word mark is a registered trademark owned by Bluetooth SIG, Inc., and any use of such mark by Chevrolet is under license. ©20II General Motors. All rights reserved.

OWNERSHIP EXTRAS









chevy.com/warranty chevy.com/accessories

onstar.com









