



Movement is the universal language of personal freedom. Our founder Louis Chevrolet spoke it fluently. As a Swiss immigrant, he came to America with a dream of racing cars. He wished for everyone — not just the rich or entitled — to experience the exhilaration he felt behind the wheel.

In 1911, he began building his first car. One hundred years later, a new Chevrolet is sold every 6.6 seconds.

That amounts to 4.76 million vehicles in more than 140 countries — more than Louis Chevrolet could ever have imagined.

The depth of our heritage and passion is evident in everything we do here at Chevrolet. It's ingrained in the bold design, spirited performance, proven durability and exceptional value our drivers enjoy. It empowers us to be leaders in innovation.

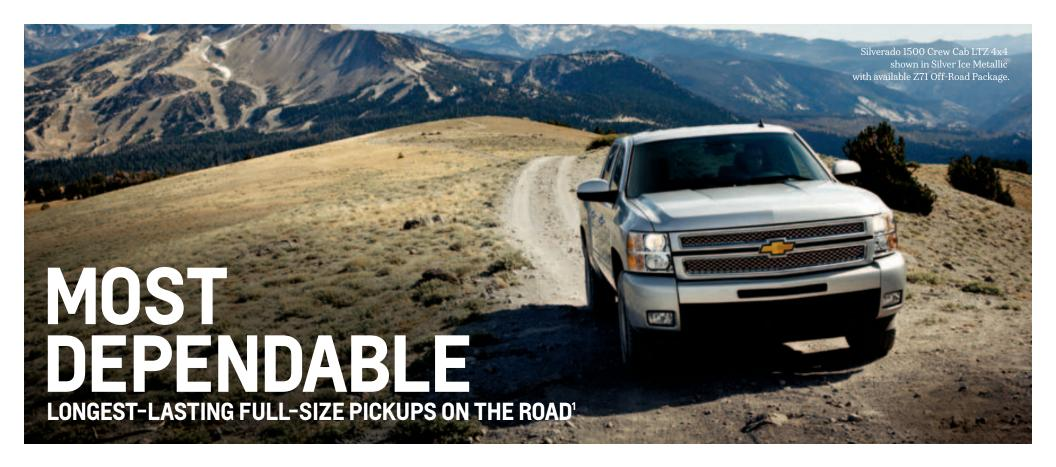
And it inspires us to continuously raise the bar — today, tomorrow and into what promises to be a bright future.

Currently, we are pioneering new propulsion technologies to meet the demanding energy and environmental needs of a global automotive brand. We're also employing alternative energy sources and investing in fuel-saving technologies to help reduce our carbon footprint with the goal of reducing 8 million metric tons of carbon dioxide emissions over the next few years.

Our global reach is expanding, yet our mission remains the same. We want every customer to feel like family – no matter where you are in the world. And no matter where you're going, we want you to enjoy the ride in a Chevrolet.

From the vision of one to the journey of many, Chevy Runs Deep.





When you build a truck that works, word gets around. All across this land, you'll see Chevy Silverado carrying the weight, working the family farms, getting the job done. We're proud to make the long-lasting, dependable trucks you can believe in.

#### 12 MODELS

It's easy to get the Silverado that's right for your needs with a choice of Regular Cab, Extended Cab or Crew Cab models, all available in 2WD or 4x4 versions.

#### **AVAILABLE 403-HORSEPOWER V8**


Silverado powertrain choices include an available Vortec™ 6.2L V8 that generates 403 horsepower and 417 lb.-ft. of torque. An advanced 6-speed automatic transmission is standard on all Vortec 5.3L and 6.2L V8 models.

#### TOWS 10,700 LBS.

Extended Cab models can haul 1,908 lbs. of payload<sup>2</sup> or tow 10,700 lbs.<sup>3</sup> using the available MAX Trailering Pack. The 2013 Silverado also features Trailer Sway Control,<sup>4</sup> Hill Start Assist<sup>4</sup> and Cruise Grade Braking.<sup>5</sup>

#### THE BEST COVERAGE

To guarantee the quality, the 2013 Silverado is backed by a 100,000-mile/5-year<sup>6</sup> Powertrain Limited Warranty, along with Roadside Assistance and Courtesy Transportation programs. It's the best coverage of any full-size pickup.



## MOST POWERFUL V8 ENGINES

### IN SILVERADO HISTORY

Select from a 4.8L V8 with 302 horsepower, a 315-horsepower 5.3L V8 or the 332-horsepower hybrid 6.0L V8. If you want to take the ultimate power trip, step up to the available Vortec 6.2L V8 that generates 403 horsepower and 417 lb.-ft. of torque. It's our most powerful half-ton ever.

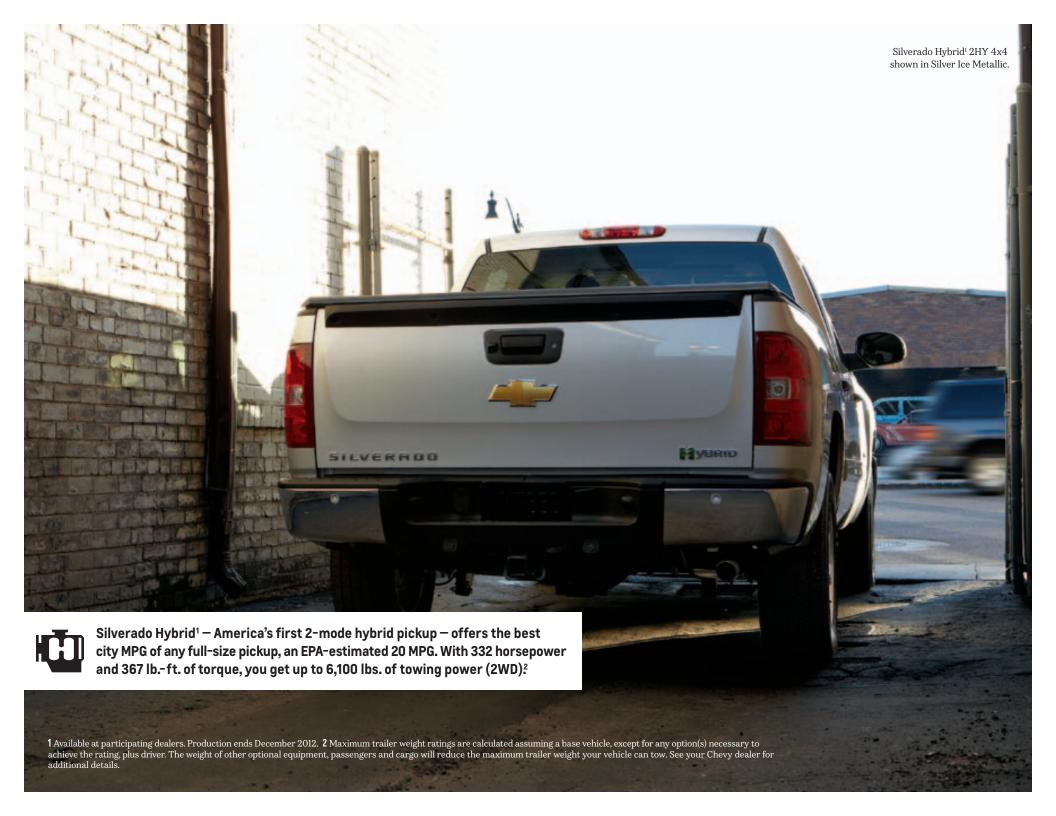
Vortec V8 engines feature technologies such as Active Fuel Management™ with patented cylinder deactivation and Variable Valve Timing (VVT) that optimize both performance and efficiency for the Silverado driver. The Vortec 5.3L and 6.2L V8s are teamed with a Hydra-Matic® 6-speed automatic transmission with a "steep" first gear that maximizes acceleration and a "tall" overdrive top gear for quiet, low-rpm highway cruising.

Silverado 1500 offers another important option: E85 capability. The Vortec 4.8L, 5.3L and 6.2L V8 engines can operate on either E85, regular unleaded gasoline or any combination of both.

ENGINE	HP @ RPM	LBFT. TORQUE @ RPM	STANDARD TRANSMISSION
Vortec 4.3L V6	195 @ 4600	260 @ 2800	Hydra-Matic 4-Speed Automatic Overdrive
Vortec 4.8L V8	302 @ 5600	305 @ 4600	Hydra-Matic 4-Speed Automatic Overdrive
Vortec 5.3L V8	315 @ 5200	335 @ 4000	Hydra-Matic 6-Speed Automatic Overdrive
Vortec 6.0L V8 (Hybrid² only)	332 @ 5100	367 @ 4100	Hybrid-Specific
Vortec 6.2L V8	403 @ 5700	417 @ 4300	Hydra-Matic 6-Speed Automatic Overdrive

# 21 MPG HWY UNSURPASSED V8 EFFICIENCY

The available Vortec 5.3L engine in Silverado 1500 offers V8 fuel efficiency that's unsurpassed in its class¹— an EPA-estimated 15 MPG city/21 highway when running on gasoline. Silverado XFE, with an aluminum-block Vortec 5.3L V8 and soft tonneau cover, offers an impressive EPA-estimated 15 MPG city/22 highway when running on gasoline.



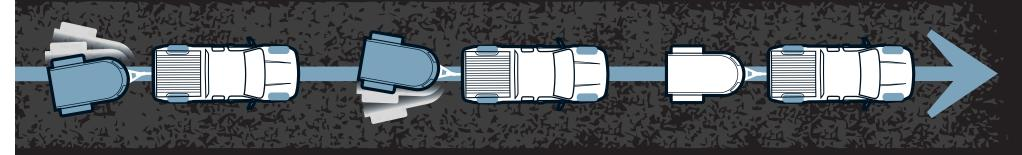
#### MAX TRAILERING PACK **CRUISE GRADE BRAKING<sup>2</sup> AUTOMATIC LOCKING REAR VISION CAMERA REAR DIFFERENTIAL** The MAX Trailering Pack, available This advanced system automatically downshifts the 6-speed automatic This GM segment-exclusive feature with the Vortec 6.2L V8, gives rear vision camera. The display is either available on 2WD and 4x4 models -Extended Cab models the capability transmission to help slow the integrated into the rearview mirror or truck and preserve brake pads on to tow up to 10,700 lbs. (10,600 lbs. directs power to the wheel that has on Crew Cab models). long, steep descents. An available trailer brake controller is fully integrated with the antilock brake system (ABS). $1\,Maximum\ trailer\ weight\ ratings\ are\ calculated\ assuming\ a\ base\ vehicle,\ except\ for\ any\ option(s)\ necessary\ to\ achieve\ the\ rating,\ plus\ driver.\ The\ weight\ of\ other\ optional$ Silverado 1500 Crew Cab LTZ 4x4 shown in Silver Ice Metallic equipment, passengers and cargo will reduce the maximum trailer weight your vehicle can with available dealer-installed Chevy Accessories.

tow. See your Chevy dealer for additional details. 2 Not available on Hybrid models.



#### STABILITRAK WITH TRAILER SWAY CONTROL

The StabiliTrak® Electronic Stability Control System works in conjunction with Trailer Sway Control $^1$  to help you keep your vehicle — and your trailer — on the path being steered by sensing a loss of lateral traction and responding by adjusting the engine output and brakes accordingly. And when you're trailering on hilly terrain, Hill Start Assist $^1$  holds the truck stationary for about a second after the brake is released, giving you time to accelerate before the truck can roll backward.



#### 1500 CONVENTIONAL TRAILERING

Weight-carrying hitch limit: 5,000-lb. trailer with 600-lb. tongue weight. Z85 Handling/Trailering suspension or Z71 Off-Road suspension and a weight-distributing hitch with sway control required over 5,000-lb. trailer weight. Please read the Trailering Basics on the next page before towing a trailer with any Chevy truck.

				REGULA	R CAB			EXTEN	DED CAB		CREW CAB		
ENGINE	AXLE RATIO	GCWR <sup>2</sup>	STANDARD BOX 2WD	LONG BOX 2WD	STANDARD BOX 4x4	LONG BOX 4x4	STANDARD BOX 2WD	LONG BOX 2WD	STANDARD BOX 4x4	LONG BOX 4x4	SHORT BOX 2WD	SHORT BOX 4x4	
Vortec 4.3L V6	3.73	10,000	5,400	5,200	5,100	4,900	-	-	-	-	-	-	
VUI LEC 4.3L VO	3.23	9,500	4,800	4,700	-	-	4,400	-	-	-	-	-	
	3.73	12,000	7,200	7,100	-	-	6,700	-	-	-	6,700	-	
Vortec 4.8L V8	3.42	11,000	-	-	6,000	5,800	-	-	5,500	-	-	5,500	
VUI LEC 4.OL VO	3.23	10,000	-	5,100	-	-	4,700	-	-	-	4,700	-	
	3.23	9,500	4,700	-	-	-	-	-	-	-	-	-	
Vanta - F OI VO mith II Duta	3.42	15,000	-	10,000	-	9,800	9,700	9,500	9,600	9,300	9,600	9,500	
Vortec 5.3L V8 with Heavy-Duty Cooling Package	3.42	14,000	9,100	-	8,900	-	-	-	-	-	-	-	
ooomig i dekage	3.08	12,200	7,400	7,200	7,100	7,000	6,900	6,700	6,800	6,500	6,900	6,700	
Vortec 5.3L V8 XFE	3.08	12,200	-	-	-	-	-	-	-	-	7,000	-	
Vortec 5.3L V8	3.08	11,500	6,600	6,500	6,400	6,300	6,200	6,000	6,100	5,800	6,200	6,000	
Vortec 6.0L V8 Hybrid	3.08	12,000	-	-	-	-	-	-	-	-	6,100	5,900	
Vortec 6.2L V8 with MAX Trailering Pack	3.73	16,000	-	-	-	-	10,700	-	10,400	-	10,600	10,400	
Vortec 6.2L V8	3.42	15,000	-	=	-	=	9,700	-	9,400	-	9,700	9,400	

#### 1500 FIFTH-WHEEL TRAILERING

Fifth-wheel trailering with a Silverado 1500 requires Z85 Handling/Trailering suspension or Z71 Off-Road suspension. Please read the Trailering Basics on the next page before towing a trailer with any Chevy truck.

				REGULAR CAB		EXTENDED CAB					
ENGINE	AXLE RATIO	GCWR <sup>2</sup>	LONG BOX 2WD	STANDARD BOX 4x4	LONG BOX 4x4	STANDARD BOX 2WD	LONG BOX 2WD	STANDARD BOX 4x4	LONG BOX 4x4		
Vortec 5.3L V8	3.42	15,000	8,900	-	9,700	9,400	9,000	9,600	8,100		
with Heavy-Duty Cooling Package	3.42	14,000	-	8,200	-	-	-	-	-		
Vortec 6.2L V8 with MAX Trailering Pack	3.73	16,000	-	-	-	10,600	-	10,300	-		
Vortec 6.2L V8	3.42	15,000	-	-	-	9,400	-	9,100	-		

<sup>1</sup> Maximum trailer weight ratings are calculated assuming a base vehicle, except for any option(s) necessary to achieve the rating, plus driver. The weight of other optional equipment, passengers and cargo will reduce the maximum trailer weight your vehicle can tow. See your Chevy dealer for additional details. 2 Gross Combination Weight Rating. NOTE: Trailer tongue weight should be 10% to 15% of total loaded trailer weight. Trailer kingpin weight should be 15% to 25% of total loaded trailer weight. Addition of trailer tongue weight/trailer kingpin weight cannot cause vehicle weights to exceed Rear Gross Axle Weight Rating (RGAWR) or Gross Vehicle Weight Rating (GVWR). These ratings can be found on the certification label located on the driver door or doorframe. Fifth-wheel hitch is available as a dealer-installed accessory on select models. See the Trailering Basics on the next page for more trailering information.

#### MAXIMUM PAYLOAD

			REGU	LAR CAB		EXTENDED CAB				CREW CAB		
ENGINE	GVWR <sup>2</sup>	STANDARD BOX 2WD	LONG BOX 2WD	STANDARD BOX 4x4	LONG BOX 4x4	STANDARD BOX 2WD	LONG BOX 2WD	STANDARD BOX 4x4	LONG BOX 4x4	SHORT BOX 2WD	SHORT BOX 4x4	
Vortec 4.3L V6	6,400	1,940	1,804	1,714	1,549	1,515	-	-	-	-	-	
	7,000	-	-	-	-	-	-	1,726	-	-	1,659	
Vortec 4.8L V8	6,800	-	-	-	1,827	1,783	-	-	-	1,701	-	
	6,400	1,810	1,676	1,598	-	-	-	-	-	-	-	
	7,000	-	-	-	-	-	-	1,794	1,513	-	1,712	
Vortec 5.3L V8	6,900	-	-	-	-	-	1,641	-	-	-	-	
VOI LEC 3.3L VO	6,800	-	-	-	1,794	1,755	-	-	-	1,634	-	
	6,400	1,757	1,635	1,550	-	-	-	-	-	-	-	
Vortec 5.3L V8 XFE	6,700	-	-	-	-	-	-	-	-	1,648	-	
Vortec 6.0L V8 Hybrid	7,300	-	-	-	-	-	-	-	-	-	1,509	
VUITEC O.OL VO HYDITU	7,100	-	-	-	-	-	-	-	-	1,527	-	
	7,300	-	-	-	-	-	-	-	-	-	1,890	
Vortec 6.2L V8 with	7,200	-	-	-	-	-	-	1,835	-	-	-	
MAX Trailering Pack	7,100	-	-	-	-	-	-	-	-	1,937	-	
	7,000	-	-	-	-	1,908	-	-	-	-	-	
Vortec 6.2L V8	7,000	-	-	-	-	-	-	1,671	-	-	1,626	
VUI LEC U.ZL VO	6,800	-	-	-	-	1,747	-	-	-	1,675	-	

#### TRAILERING BASICS

**NOTE:** Towing a trailer involves all major vehicle systems of your Chevy truck. Easy and safe trailering requires a properly equipped vehicle, additional trailering equipment and an appropriate trailer. It also requires loading both the vehicle and trailer properly, using safe driving techniques, meeting regional legal requirements, and following break-in and maintenance schedules. The vehicle owner is responsible for obtaining the proper equipment (hitch ball, hitch type of the proper size and capacity) required to safely tow both the trailer and the load that will be towed. For more information, consult your Owner's Manual or speak to a trailering expert at your Chevrolet dealership. These charts will assist in determining how to best equip your Chevy truck for trailering. To help you understand the charts, consider these trailering factors:

**RGAWR AND GVWR:** Addition of trailer hitch weight cannot cause vehicle weights to exceed Rear Gross Axle Weight Rating (RGAWR) or Gross Vehicle Weight Rating (GVWR). These ratings can be found on the certification label located on the driver door or doorframe.

GCWR: The Gross Combination Weight Rating is the total allowable weight of the completely loaded vehicle and trailer.

**TRAILER WEIGHT RATING:** This rating is determined by subtracting the tow vehicle's weight (curb weight) from the GCWR. Base vehicle (curb) weight is used, so additional passenger, equipment and cargo weight reduces this rating.

**NOTE:** The safety steps described here are by no means the only precautions to be taken when trailering. See the Owner's Manual for your Chevy Silverado for additional guidelines and trailering tips.

**TRAILERING CAUTION:** If you don't use the correct equipment and drive properly, you can lose control of your vehicle when you pull a trailer. If the trailer is too heavy, your vehicle brakes may be less effective. You and your passengers could be seriously injured. Pull a trailer only after you have taken the following steps:


**TRAILER BRAKES:** If your trailer weighs 2,000 lbs. loaded, then it must have its own adequate brakes. Be sure to read and follow the instructions for the trailer brake controller so that it is installed, adjusted and maintained properly.

**HITCHES:** It's important to have the correct hitch equipment. If you'll be towing a trailer, be sure to use a frame-mounted, weight-distributing hitch and sway control of the proper size. If you have to make any holes in the body of your vehicle to install a trailer hitch, be sure to seal the holes if you ever remove the hitch. If they're not sealed, dirt, water and deadly carbon monoxide from the exhaust can get into your vehicle.

GOOSENECK/FIFTH-WHEEL TRAILERING: Some Silverado models can be equipped with a fifth-wheel or gooseneck trailer hitch. Follow the manufacturer's directions for installation, but note that the hitch must be attached to the truck frame. Do not use the pickup bed for additional support. For proper kingpin tongue load distribution and control of the trailer, the hitch must be mounted so the kingpin load is placed ahead of the rear axle centerline. Fifth-wheel trailer kingpin loads are higher than conventional trailer tongue loads, so pay careful attention to the truck's payload capacity and rear axle weight ratings. Your Chevy dealer can help you calculate the maximum allowable payload and GVWR required for your fifth-wheel trailering application. The weight of any additional equipment and all passengers other than the driver must be subtracted from the payload weight to determine the maximum kingpin load available.

<sup>1</sup> Maximum payload capacity includes weight of driver, passengers, optional equipment and cargo. 2 Gross Vehicle Weight Rating (GVWR). When properly equipped; includes vehicle, passengers, cargo and equipment.













#### **ROOM FOR EVERYTHING**

LTZ has the room and functionality you want with a cavernous center console, front and rear storage areas, and a one-hand flip-up rear bench seat on Crew Cab and Extended Cab models.



## HEATED AND COOLED FRONT SEATS

Heated and cooled, leather-appointed front bucket seats with 12-way power adjusters are available on LTZ.



#### **POWER-ADJUSTABLE PEDALS**


Find your perfect driving position with power-adjustable accelerator and brake pedals. This unexpected luxury is standard on LTZ and available on LT. An adjustable steering column is standard on all models.



## DUAL-ZONE AUTOMATIC CLIMATE CONTROLS

Standard on LTZ and available on LT, dual-zone automatic climate controls provide customized comfort for you and your front-seat passengers.







#### **ONSTAR DIRECTIONS & CONNECTIONS® PLAN**

In most crashes, built-in sensors can automatically alert an OnStar®1 Advisor, who is immediately connected into your vehicle. Turn-by-Turn Navigation offers voice-guided directions at the touch of a button. It's all standard on many models for six months.



**\*02** 

#### **BLUETOOTH**

Make, answer and end calls without taking your hands off the wheel or your eyes from the road. Just tap the steering wheel-mounted controls and you're in touch. Bluetooth® wireless technology<sup>2</sup> for select phones is standard on LTZ and available on all other models.



#### **CHEVROLET WI-FI BY AUTONET MOBILE**

Stay connected in your Silverado the easy way with dealer-installed Autonet Mobile<sup>3</sup> Wi-Fi. The signal is accessible for multiple devices simultaneously in the truck and up to 150 feet away.

1 Visit onstar.com for coverage map, details and system limitations. Services vary by model and conditions. OnStar acts as a link to existing emergency service providers. 2 Go to gm.com/bluetooth to find out which phones are compatible with the vehicle. 3 Monthly rates apply. Visit autonetmobile.com for details and coverage map.









#### **TOUCH-SCREEN NAVIGATION**

The available touch-screen navigation system displays maps and information to help you find your way. Plus a 3-month trial of SiriusXM NavTraffic¹ with a Map View feature allows you to receive detailed traffic information.



05

#### **MEDIA SCREEN**

You can listen to music from your choice of a 30 GB hard drive, CDs, an MP3 player or a 3-month trial of SiriusXM Satellite Radio.<sup>1</sup> An available USB port<sup>2</sup> also allows you to customize your tunes from an iPod<sup>®</sup> or a music-loaded flash drive.



06

#### **REAR VISION CAMERA**


The available rear vision camera display, integrated into the navigation screen, features guidelines to help direct you into spaces and provides a clear view for trailer hookups.

1 If you subscribe after your trial period, subscriptions are continuous until you call SiriusXM to cancel. See SiriusXM Customer Agreement for complete terms at siriusxm.com. Other fees and taxes will apply. All fees and programming subject to change. For more information about NavTraffic, visit siriusxm.com/navtraffic. XM satellite service is available only in the 48 contiguous United States and Washington, D.C. 2 Not compatible with all devices. 3 iPod is a mobile digital device. iPod is a trademark of Apple Inc., registered in the U.S. and other countries.


**RANCHO SHOCKS UNIQUE INTERIOR STYLING** 18" ALUMINUM WHEELS Massive 18" aluminum wheels and rugged all-terrain tires are exclusive to Z71. **UNIQUE EXTERIOR STYLING** A body-color grille with chrome insert, body-color outside rearview mirrors and body-color exterior door handles set Silverado Z71 Appearance Package apart. Foglamps and chrome recovery hooks are also featured.




## CHEVY ACCESSORIES STATIONARY TOOL BOX This available diamond-pattern aluminum Tool Box can hold up to 250 lbs. It features a removable sliding tray with rubber mat and a one-touch latching mechanism. **BED RAIL PROTECTORS** You're not afraid of a hard day's work and neither is Silverado HD. Available Molded Bed Rail Protectors are designed to keep your Silverado HD looking new after the job is done. 3500HD Extended Cab LT 4x4 shown in Black with 1 Chevy Accessories are dealer-installed and covered by the GM 3-year/36,000-mile (whichever comes first) New Vehicle Limited Warranty when ordered with your new Silverado HD. See your dealer for details. available features and dealer-installed Chevy Accessories









1 Standard on WT. 2 Standard on LT and XFE. 3 Standard on LS, LT (shown) and XFE; available on WT. 4 Standard on LTZ (shown); available on LT and XFE. 5 Available on LTZ.



Black



Blue Topaz Metallic<sup>1,2</sup>



Blue Granite Metallic<sup>2</sup>



Deep Ruby Metallic



Victory Red



Mocha Steel Metallic<sup>1,2</sup>



Graystone Metallic<sup>1</sup>



Silver Ice Metallic



White Diamond Tricoat<sup>3</sup>



Summit White



17" Steel Wheel (standard on WT)

17" Chrome-Styled Steel Wheel (standard on LT and LS; available on WT)

17" Aluminum Wheel (standard on XFE; available on LT and LTZ)

18" Aluminum Wheel (requires available Z71 Off-Road Package)

18" Chrome-Clad Aluminum Wheel (standard on LTZ and Hybrid)

20" Chrome-Clad Aluminum Wheel (available on LTZ and LT)

#### **SELECT VEHICLE FEATURES**



#### SILVERADO WT (REGULAR CAB, EXTENDED CAB, CREW CAB)

Vortec 4.3L V6 engine with 4-speed automatic transmission (Regular Cab and Extended Cab Standard Box)

Vortec 4.8L V8 engine with 4-speed automatic transmission (Crew Cab)

Vortec 5.3L V8 engine with 6-speed automatic transmission (Extended Cab Long Box)

Black front bumper and step-style chrome rear bumper with step pad

Black door handles, grille surround and folding mirrors

Two front recovery hooks (4x4)

17" steel wheels

Power rack-and-pinion steering

 $Independent\ coil-over-shock\ front\ suspension\ and\ 2-stage,\ semi-elliptical\ multileaf\ rear\ springs$ 

Solid Smooth Ride suspension

Floor-mounted, manual shift-on-the-fly transfer case (4x4)

Air bags: Driver and right-front passenger with Passenger Sensing System; head-curtain side-impact for all outboard passengers with rollover sensor; front seat-mounted for thorax and pelvic protection

4-wheel antilock brakes (ABS)

StabiliTrak Electronic Stability Control System with Trailer Sway Control and Hill Start Assist

Single-zone manual climate control

**Driver Information Center** 

Dual glove boxes

Tilt-wheel adjustable steering column

Vinyl 40/20/40 front split-bench seat with recliners and fold-down center armrest with storage

AM/FM stereo

Flip-up, full-width rear bench seat (Extended Cab models)

Flip-up, 60/40 rear split-bench seat (Crew Cab models)

Power door locks with Remote Keyless Entry (Crew Cab models)



#### **SELECT VEHICLE FEATURES**



#### SILVERADO LS (EXTENDED CAB, CREW CAB)

In addition to or replacing WT features, LS includes:

Vortec 4.8L V8 engine with 4-speed automatic transmission

Front chrome bumper with chrome end caps

Chrome grille surround with chrome mesh

Black folding, power-adjustable, heated mirrors

17" chrome-styled steel wheels

Heavy-Duty Handling/Trailering Suspension

OnStar¹ Directions & Connections Plan standard for the first six months

Power door locks with Remote Keyless Entry

Power windows with driver express-down feature; full-drop rear

Cloth 40/20/40 front split-bench seat with recliners, manual lumbar support and fold-down center armrest with storage

AM/FM stereo with CD/MP3 player

SiriusXM Satellite Radio<sup>2</sup> with three trial months

Solar-Ray® deep-tinted glass for all rear windows





#### SILVERADO LT (REGULAR CAB, EXTENDED CAB, CREW CAB)

*In addition to or replacing LS features, LT includes:* 

Vortec 4.8L V8 engine with 4-speed automatic transmission (Regular Cab, Extended Cab Standard Box, Crew Cab)

Vortec 5.3L V8 engine with 6-speed automatic transmission (Extended Cab Long Box)

Autotrac® active transfer case (4x4)

Premium Cloth 40/20/40 front split-bench seat with recliners, manual lumbar support, fold-down center armrest with storage and lockable underseat storage

Leather-wrapped steering wheel

Visors with driver and passenger-side illuminated vanity mirrors



1 Visit onstar.com for coverage map, details and system limitations. Services vary by model and conditions. 2 If you subscribe after your trial period, subscriptions are continuous until you call SiriusXM to cancel. See SiriusXM Customer Agreement for complete terms at siriusxm.com. Other fees and taxes will apply. All fees and programming subject to change. XM satellite service is available only in the 48 contiguous United States and Washington, D.C.

#### **SELECT VEHICLE FEATURES**



#### SILVERADO XFE (CREW CAB)

In addition to or replacing LT features, XFE includes:

Vortec 5.3L V8 engine with 6-speed automatic transmission

17" aluminum wheels

Soft tonneau cover

Heavy-duty external engine oil cooler

Auxiliary heavy-duty external transmission fluid cooler

Automatic locking rear differential

**Trailering Package:** Trailer hitch platform, 7-wire harness mated to 7-way sealed connector, trailer brake control jumper harness under dash and external transmission fluid cooler

Rear-window electric defogger



#### SILVERADO LTZ (EXTENDED CAB, CREW CAB)

In addition to or replacing XFE features, LTZ includes:

Body-color front bumper, door handles and grille with chrome mesh

Foglamps

Body-color, heated power mirrors with turn signal indicators, driver-side auto-dimming feature and power-folding feature

18" chrome-clad aluminum wheels

Dual-zone automatic climate control

Auto-dimming inside rearview mirror

Remote vehicle starter system

 $Custom\ Leather-appointed, reclining, heated, 10-way\ power-adjustable$  front bucket seats with memory and power lumbar support

AM/FM stereo with CD/MP3 player and USB port1

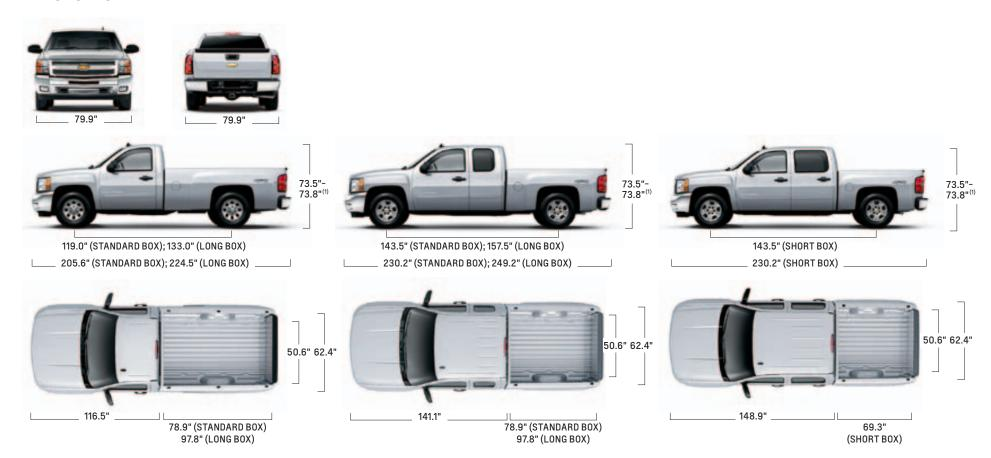
Bose® sound system

Bluetooth® wireless technology² for select phones





#### **DIMENSIONS**



#### **POWERTRAIN**

■ STANDARD □ AVAILABLE - NOT AVAILABLE

ENGINE	HORSEPOWER @ RPM	LBFT. TORQUE @ RPM	STANDARD Transmission	E85 FLEXFUEL CAPABILITY <sup>2</sup>	2WD EPA (CITY/HWY/ COMBINED) MPG	4x4 EPA (CITY/HWY/ COMBINED) MPG	REGULAR CAB	EXTENDED CAB	CREW CAB
Vortec 4.3L V6	195 @ 4600	260 @ 2800	Hydra-Matic 4-speed automatic overdrive	-	15/20/17	14/18/15	•		-
Vortec 4.8L V8	302 @ 5600	305 @ 4600	Hydra-Matic 4-speed automatic overdrive		14/19/16	13/18/15	•		
Vortec 5.3L V8	315 @ 5200	335 @ 4000	Hydra-Matic 6-speed automatic overdrive	•	15/21/17	15/21/17	•	•	•
Vortec 5.3L V8 (XFE)	315 @ 5200	335 @ 4000	Hydra-Matic 6-speed automatic overdrive		15/22/18	-	-	-	
Vortec 6.0L V8 (Hybrid only)	332 @ 5100	367 @ 4100	Hybrid-specific	-	20/23/21	20/23/21	-	-	•
Vortec 6.2L V8	403 @ 5700	417 @ 4300	Hydra-Matic 6-speed automatic overdrive	-	13/18/14	12/18/14	-		

#### **SPECIFICATIONS**

■ STANDARD □ AVAILABLE - NOT AVAILABLE

	WT	LS <sup>1</sup>	LT	XFE <sup>2</sup>	LTZ <sup>1</sup>
EXTERIOR					
Chrome Essentials Package: ¹ Polished exhaust tip; chrome recovery hooks, door handles and mirror caps; 18" chrome-clad aluminum wheels; and chrome tubular assist steps	_	_	$\Box^3$	_	$\Box^3$
Custom Sport Truck Package: 4 Vortec 5.3L V8 engine, 20" chrome-clad aluminum wheels, chrome mirror caps and door handles, dual-zone automatic climate controls, Bluetooth® wireless technology⁵ for select phones, steering wheel-mounted audio controls, AM/FM stereo with CD/MP3 player and USB port, 6 6-way power-adjustable driver seat, foglamps, Trailering Package, EZ Lift locking tailgate, and chrome-accented bodyside moldings	_	_		_	_
Foglamps: Halogen	-	-	$\Box^7$	□8	•
LS Package: 9 17" chrome-styled steel wheels and chrome grille surround, grille mesh, front bumper and end caps		_	_	_	-
LTZ Plus Package: EZ Lift locking tailgate, Universal Home Remote, Rear Park Assist, power-adjustable pedals and rear Wheel House Liners from Chevy Accessories	_	_	_	_	
Mirrors: Black, folding, power-adjustable, heated Black, trailering, high-visibility vertical, manual-folding and extendable, with lower convex spotter glass Black, trailering, high-visibility vertical, power-adjustable, heated, manual-folding and extendable, with turn signal indicators and lower		_	_	_	_ _
convex spotter glass	_	_	$\Box^{11}$	$\square^{11}$	
On The Job Package: Bed Rail Protectors, Bedliner and Bed-Mounted Tie-Down Hooks from Chevy Accessories				_	
Protection Package: 12 Bed Rail Protectors and rear Wheel House Liners from Chevy Accessories					
White Diamond Edition: <sup>2</sup> White Diamond Tricoat exterior color, chrome mirror caps and door handles and chrome-accented bodyside moldings; LTZ also includes 20" chrome-clad aluminum wheels, chrome recovery hooks and polished exhaust tip	_	_		_	$\Box^{14}$

	WI	r2,	LI	XFE	LIZ
ENGINES/CHASSIS					
All-Star Edition: <sup>1</sup> Vortec 5.3L V8 engine, automatic locking rear differential, Trailering Package, 17" aluminum wheels, dual-zone automatic climate controls, Bluetooth wireless technology <sup>5</sup> for select phones, CD/MP3 player, USB port, steering wheel-mounted audio controls, 6-way power-adjustable driver seat and EZ Lift locking tailgate	_	_		_	_
Cooler: Engine oil, heavy-duty, external Transmission fluid, auxiliary, heavy-duty, external	$\square^{15}$ $\square^{16}$	_ □ <sup>17</sup>	$\Box^{15}$ $\Box^{18}$		:
Differential: Automatic locking rear					
Engine block heater					
<b>Heavy-Duty Cooling Package:</b> External engine oil cooler, auxiliary external transmission fluid cooler, electric fan and heavy-duty radiator	□ <sup>19</sup>	_	□ <sup>20</sup>	•	•
MAX Trailering Pack: <sup>1,21</sup> Vortec 6.2L V8 engine, automatic locking rear differential, 9.5" rear axle, front/rear disc brakes, 3.73 rear axle ratio, 17" aluminum wheels, foglamps, Z85 Handling/Trailering suspension and Trailering Package  Skid Plate Package: <sup>22</sup> Frame-mounted shield protecting front	_	_		_	
underbody, oil pan, differential case and transfer case (4x4)				-	
Snow Plow Prep Package: 10-amp power for backup and roof emergency light, 160-amp alternator, forward lamp wiring harness, provision for cab roof-mounted lamp/beacon, instrument panel jumper wiring harness for electric trailer brake controller, high-capacity air cleaner, auxiliary external transmission fluid cooler and Skid Plate Package (4x4)		_		_	_
Trailering Package: Trailer hitch platform, 7-wire harness mated to 7-way sealed connector, trailer brake control jumper harness under dash, external transmission oil cooler and automatic locking rear differential <sup>23</sup>	$\Box^{24}$				
Z71 Off-Road Package: Skid Plate Package; off-road jounce bumpers, shock absorbers and stabilizer bars; high-capacity air cleaner; and Z71 decals	_	_		_	
Z71 Appearance Package: 18" aluminum wheels; foglamps; body-color outside mirrors and door handles; unique Z71 decals, instrument cluster graphics, body-color grille with chrome insert and sill plates; Rancho® shocks; and chrome recovery hooks	-	_	$\Box^{26}$	_	□ <sup>26</sup>

WT IS1 IT XFF2 IT71

<sup>1</sup> Extended and Crew Cab models only. 2 Crew Cab models only. 3 Not available with Z71 Off-Road Package, MAX Trailering Pack or heated trailering mirrors. 4 Extended Cab models only. 5 Go to gm.com/bluetooth to find out which phones are compatible with the vehicle. 6 Not compatible with all devices. 7 Requires available All-Star Edition, Interior Plus Package, MAX Trailering Pack or Z71 Appearance Package. 8 Requires available Interior Plus Package. 9 Regular and Extended Cab models only. 10 Requires available Windows, Locks and Mirrors Power Package. 11 Requires available auto-dimming inside rearview mirror. 12 Not available on Extended Cab Long Box models. 13 Not available with Z71 Appearance Package, Chrome Essentials Package or trailering mirrors. 14 Not available with Vortec 6.2L v8 engine, trailering mirrors, Z71 Off-Road suspension, Chrome Essentials Package or MAX Trailering Package or MAX Trailering Package or WAX Trailering Package

#### **SPECIFICATIONS**

■ STANDARD □ AVAILABLE - NOT AVAILABLE

	WT	LS <sup>1</sup>	LT	XFE <sup>2</sup>	LTZ <sup>1</sup>
SAFETY & SECURITY					
OnStar <sup>3</sup> with Directions & Connections Plan	$\Box^4$	-	-	_	-
OnStar <sup>3</sup> with Directions & Connections Plan for the first six months	_				
Trailer brake controller: ABS-integrated <sup>5</sup>					
INTERIOR					
Convenience Package: Power-adjustable pedals, Rear Park Assist, rear-window defogger, Universal Home Remote and remote vehicle starter system	_	_			_
Defogger: Rear-window <sup>1,6</sup>					
Door locks: Power with Remote Keyless Entry	$\Box^7$				
Interior Plus Package: 6-way power-adjustable driver seat, USB port,8 steering wheel-mounted audio controls, Bluetooth wireless technology9 for select phones, dual-zone automatic climate controls;0 EZ Lift locking tailgate and foglamps	-	=			=
Mirror: Auto-dimming rearview	_	_	$\Box^{12}$	$\square^{12}$	
Rear vision camera <sup>1</sup>	_	_	□13	$\Box^{14}$	$\Box^{15}$
Sunroof: Power-sliding with express-open feature	_	_	_	_	
Windows, Locks and Mirrors Power Package: Power driver and passenger windows with uplevel door panels, outside heated power-adjustable manual-folding mirrors and power door locks (Remote Keyless Entry sold separately)		_	_	_	_
Windows: Power with driver express-down feature	□16				
Windows: Power-sliding, rear <sup>1,17</sup>	_	_			
SEATING					
Cloth 40/20/40 front split-bench seat with manual recliners and lumbar support and fold-down center armrest with storage			_	_	_
Custom Leather-appointed 40/20/40 front split-bench seat with manual recliners and lumbar support, fold-down center armrest with storage and lockable underseat storage	-	_			_
Premium Cloth, 6-way power-adjustable front bucket seats with manual recliners and lumbar support Also available with Custom Leather-appointed trim	- -	_ _			_ _
Custom Leather-appointed, 12-way power-adjustable, heated and cooled front bucket seats with perforated inserts, include power lumbar support and memory	-	_	_	_	

	VV I	r9.	LI .	VLE	LIZ.
AUDIO SYSTEMS					
AM/FM stereo with CD/MP3 player	□18	•	•	•	_
AM/FM stereo with CD/MP3 player and USB port <sup>8</sup>	_	-	$\Box^{19}$	□14	•
AM/FM stereo with in-dash 6-disc CD/MP3 changer and USB port <sup>8</sup>	_	-	_	_	
Bose® 7-speaker sound system¹	_	-	$\Box^{20}$	□20	-
DVD entertainment system: Rear-seat	_	-	_	_	$\square^2$
SiriusXM Satellite Radio <sup>21</sup>	□22				•
SiriusXM NavTraffic <sup>21</sup>	-	_	_	_	□23
Touch-screen navigation radio	-	_	_	_	

WT IC1 IT YEE2 IT71

#### **DEALER-INSTALLED ACCESSORIES**

	WT	LS <sup>1</sup>	LT	XFE <sup>2</sup>	LTZ <sup>1</sup>
Premium All-Weather Floor Mats: deep-ribbed rubber					
Assist Steps: 3" round chrome 6" oval chrome				_	
Bedliner					
Bed Rail Protectors					
Bed Rug					
Chrome 4x4 Decal	_	_		_	
Chrome Z7l Decal <sup>24</sup>	_	_		_	
Chrome Package: Chrome Recovery Hooks and Polished Exhaust Tip	_			_	
Molded Splash Guards: Black front and rear with gold bowtie logo on rear					
Rubber Bed Mat					
Stationary Tool Box					
Tonneau Cover: Hard Tri-Folding with Premium Cloth cover Hard Tri-Folding with vinyl cover Soft Cloth Tri-Folding Soft Roll-Up with integrated support bows				- - - -	
Rear Underseat Storage Box <sup>1</sup>					
Wheel Theft-Deterrent System, designed to protect the wheels and tires from theft					

1 Extended and Crew Cab models only. 2 Crew Cab models only. 3 Visit onstar.com for coverage map, details and system limitations. Services vary by model and conditions. 4 Requires available power door locks and Remote Keyless Entry. 5 Requires available Trailering Package; not available with Vortec 4.3 L V6 engine. 6 Not available with power-sliding rear window. 7 Standard on Crew Cab models; Remote Keyless Entry sold separately when Windows, Locks and Mirrors Power Package is ordered. 8 Not compatible with all devices. 9 Go to gm.com/bluetooth to find out which phones are compatible with the vehicle. 10 Dual-zone climate controls not included on Regular Cab models. 11 Not available with All-Star Edition or Custom Sport Truck Package. 12 Requires available heated trailering mirrors. 13 Requires available All-Star Edition, Custom Sport Truck Package, Interior Plus Package or EZ Lift locking tailgate. 14 Requires available Interior Plus Package. 17 Not available with rear-window defogger. 18 Requires available SiriusXM Satellite Radio. 19 Requires available All-Star Edition, Custom Sport Truck Package. 20 Requires available bucket seats and Interior Plus Package. 21 If you subscribe after your trial period, subscriptions are continuous until you call SiriusXM to cancel. See SiriusXM Customer Agreement for complete terms at siriusxm.com. Other fees and taxes will apply. All fees and programming subject to change. For more information about NavTraffic, visit siriusxm.com/navtraffic. XM satellite service is available only in the 48 contiguous United States and Washington, D.C. 22 Requires available OnStar and AM/FM stereo with CD/MP3 player. 23 Requires available navigation system. 24 Requires available Z71 Off-Road Package.

#### WARRANTY INFORMATION

100,000-MILE/5-YEAR TRANSFERABLE POWERTRAIN LIMITED WARRANTY. Every 2013 Chevrolet passenger car, light-duty pickup truck, SUV and crossover comes with a 100,000-mile/ 5-year (whichever comes first) transferable Powertrain Limited Warranty. Plus, you get 100,000 miles/5 years (whichever comes first) of the 24/7 Roadside Assistance Program, the Courtesy Transportation Program, and much more. See dealer for details.

**NEW VEHICLE LIMITED WARRANTY.** GM vehicles registered in the USA are covered for 36,000 miles/3 years (whichever comes first). The complete vehicle is covered, including tires, towing to your nearest Chevrolet dealership and cosmetic corrosion resulting from defects. Repairs will be made to correct any vehicle defect, and most warranty repairs will be made at no charge. In addition, rust-through corrosion will be covered for 100,000 miles/6 years (whichever comes first). See dealer for details.

CHEVROLET OWNER CENTER (GMOWNERCENTER.COM/CHEVY). Register your vehicle with the Chevrolet Owner Center and receive benefits such as online access to your vehicle Owner's Manual, maintenance schedule reminders, service history tracking, warranty and service information, safety information, special offers and privileges, and news and events.

#### IMPORTANT INFORMATION

ENGINES. Chevrolet products are equipped with engines produced by GM Powertrain or other suppliers to GM worldwide. The engines in Chevrolet products may also be used in other GM makes and models.

**ASSEMBLY.** Chevrolet vehicles and their components are assembled or produced by different operating units of General Motors, its subsidiaries or suppliers to GM worldwide. We sometimes find it necessary to produce Chevrolet vehicles with different or differently sourced components than originally scheduled. Since some options may be unavailable when your vehicle is assembled, we suggest you verify that your vehicle includes the equipment you ordered and that, if there were changes, they are acceptable to you.

ONSTAR. On Star services require vehicle electrical system (including battery), wireless service and GPS satellite signals to be available and operating for features to function properly. On Star acts as a link to existing emergency service providers. Subscription Service Agreement required. Call 1-888-40NSTAR (1-888-466-7827) or visit onstar.com for OnStar Terms and Conditions, Privacy Policy, details and system limitations.

A NOTE ON CHILD SAFETY. Always use safety belts and the correct restraint for your child's age and size. Even in vehicles equipped with the Passenger Sensing System, children are safer when properly secured in a rear seat in the appropriate infant, child or booster seat. Never place a rear-facing infant restraint in the front seat of any vehicle equipped with a passenger air bag. See the Owner's Manual and child safety seat instructions for more safety information.

IMPORTANT WORDS ABOUT THIS CATALOG. We have tried to make this catalog comprehensive and factual. We reserve the right, however, to make changes at any time, without notice, in prices, colors, materials, equipment, specifications, models and availability. Specifications, dimensions, measurements, ratings and other numbers in this catalog and other printed materials provided at the dealership or affixed to vehicles are approximations based on design and engineering drawings, prototypes and laboratory tests. Your vehicle may differ due to variations in manufacture and equipment. Since some information may have been updated since the time of printing, please check with your Chevrolet dealer for complete details. Chevrolet reserves the right to lengthen or shorten the model year for any product for any reason or to start and end model years at different times.

Certain vehicle features may lose their usefulness over time due to obsolescence from technological changes. Unless otherwise noted, all claims based on GM Large Pickup segment and latest available competitive information. Excludes other GM vehicles.

FLEET ORDERS. Some standard content may be deleted on fleet orders. See dealer for details.

CHEVY.COM. Offers shopping tools such as Chevy vehicle information, Build and Price, Find a Vehicle, Request Info, Email Sign-Up, Compare Vehicles, Financial Tools ... and much more.

**OWNER SERVICES.** Chevrolet is committed to enhancing the ownership experience through a wide array of programs. For more information about 24-hour Roadside Assistance, Courtesy Transportation, Customer Assistance Center, Chevy Safety, GM Mobility, Chevrolet Owner Center, marketing and incentives, as well as services for GM Card members, visit chevy.com.

CHEVY.COM/SAFETY. Chevrolet is committed to keeping you and your family safe - from the start of your journey to your destination. That's why every Chevrolet is designed with a comprehensive list of safety and security features to help give you peace of mind.

GMMOBILITY.COM (1-800-323-9935). GM Mobility<sup>™</sup> offers financial assistance for eligible adaptive equipment to make automotive travel easier for persons with disabilities or special transportation needs. To learn more about special GM Mobility offers, visit gmmobility.com.

GMCARDMEMBERSERVICES.COM. Did you know about the family of reward credit cards that can help you get a great deal on a new GM car, light-duty truck, SUV or crossover? With a GM reward card, you accrue earnings on every credit card purchase to use toward the purchase or lease of an eligible new GM vehicle. With three cards to choose from, you're sure to find one that suits you best.

**ECOLOGIC WINDOW LABEL.** As part of our Ecologic™ initiative for environmental responsibility, every 2013 Chevrolet vehicle features a new Ecologic window label detailing some of its fuel-saving technologies, responsible manufacturing processes and end-of-life recyclability. Visit chevrolet.com/ecologic for more information.

GM, the GM Logo, Chevrolet, the Chevrolet Logo, and the slogans, emblems, vehicle model names, vehicle body designs and other marks appearing in this catalog are the trademarks and/or service marks of General Motors, its subsidiaries, affiliates or licensors. ©2012 OnStar. All rights reserved. Sirius, XM and all related marks and logos are trademarks of Sirius, XM Radio Inc. The Bluetooth word mark is a registered trademark owned by Bluetooth SIG, Inc., and any use of such mark by Chevrolet is under license. ©2012 General Motors. All rights reserved. July 2012

#### **OWNERSHIP EXTRAS**



chevy.com/warranty



chevy.com/accessories





siriusxm.com











chevy.com